OFFERING MEMORANDUM

Marcus Millichap

MULLINS PROCESSING & COLD STORAGE 215 SOUTH MULLINS STREET

MULLINS, SC 29574

W W W. T A G - I N D <u>U S T R I A L</u> . <u>C O M</u>

NON-ENDORSEMENT & DISCLAIMER NOTICE

CONFIDENTIALITY & DISCLAIMER

The information contained in the following Marketing Brochure is proprietary and strictly confidential. It is intended to be reviewed only by the party receiving it from Marcus & Millichap and should not be made available to any other person or entity without the written consent of Marcus & Millichap. This Marketing Brochure has been prepared to provide summary, unverified information to prospective purchasers, and to establish only a preliminary level of interest in the subject property. The information contained herein is not a substitute for a thorough due diligence investigation. Marcus & Millichap has not made any investigation, and makes no warranty or representation, with respect to the income or expenses for the subject property, the future projected financial performance of the property, the size and square footage of the property and improvements, the presence or absence of contaminating substances, PCB's or asbestos, the compliance with State and Federal regulations, the physical condition of the improvements thereon, or the financial condition or business prospects of any tenant, or any tenant's plans or intentions to continue its occupancy of the subject property. The information contained in this Marketing Brochure has been obtained from sources we believe to be reliable; however, Marcus & Millichap has not verified, and will not verify, any of the information contained herein, nor has Marcus & Millichap conducted any investigation regarding these matters and makes no warranty or representation whatsoever regarding the accuracy or completeness of the information provided. All potential buyers must take appropriate measures to verify all of the information set forth herein. Marcus & Millichap is a service mark of Marcus & Millichap Real Estate Investment Services of Chicago, Inc. © 2025 Marcus & Millichap. All rights reserved.

NON-ENDORSEMENT NOTICE

Marcus & Millichap is not affiliated with, sponsored by, or endorsed by any commercial tenant or lessee identified in this marketing package. The presence of any corporation's logo or name is not intended to indicate or imply affiliation with, or sponsorship or endorsement by, said corporation of Marcus & Millichap, its affiliates or subsidiaries, or any agent, product, service, or commercial listing of Marcus & Millichap, and is solely included for the purpose of providing tenant lessee information about this listing to prospective customers. Activity ID: ZAG0370216

ALL PROPERTY SHOWINGS ARE BY APPOINTMENT ONLY. PLEASE CONSULT YOUR MARCUS & MILLICHAP AGENT FOR MORE DETAILS.

Marcus & Millichap

TAG INDUSTRIAL GROUP

OFFICES THROUGHOUT THE U.S. AND CANADA www.marcusmillichap.com

MULLINS PROCESSING & COLD STORAGE 215 SOUTH MULLINS STREET MULLINS, SC 29574

PRESENTED BY

WILLIAM BALLARD

Associate Office & Industrial Division Chicago Office Office (312) 624-7035 William.Ballard@MarcusMillichap.com License: IL 212540

TYLER SHARP

Vice President of Investments Office & Industrial Division Chicago Office Office (312) 327-5446 Tyler.Sharp@MarcusMillichap.com License: IL 475.177869

ADAM ABUSHAGUR

Senior Managing Director Investments Office & Industrial Division Dallas Office Office (972) 755-5223 Adam.Abushagur@MarcusMillichap.com License: TX 661916

BROKER OF RECORD

BEN YELM

South Carolina Broker of Record 151 Meeting Street, Suite 450 Charleston, SC 29401 P: (843) 952-2300 Ben.Yelm@MarcusMillichap.com License #: 86628

Marcus & Millichap

TAG INDUSTRIAL GROUP



TABLE OF CONTENTS

INVESTMENT OVERVIEW SECTION 1 Offering Summary - Property Details

Offering Summary • Property Details • Offering Highlights • Rent Roll • Operating Statement Regional Map • Aerial Map • Property Photos Acquisition Financing

02 MARKET OVERVIEW SECTION 2 Market Analysis • Demographic Analysis

Marcus & Millichap

SECTION 1

INVESTMENT OVERVIEW

Marcus & Millichap



- Vacant 144,626-Square-Foot Industrial Processing Facility Situated on 39.63 Acres
- Featuring 16' Clear Height, 20,751-Square-Feet of Cold Storage, 10 Dock Doors, and Heavy Power with 1,200a/480v
 - Former Home to a Commercial Shelf Stable Food Processing Facility | Priced Well Below-Replacement-Cost
- Proximity to Highway 76, within an Hour Drive of Myrtle Beach, Florence Regional Airport, and Inland Port Dillon
 - 5.0% Vacancy Rate in Industrial Market with Fixed Inventory

Marcus & Millichap is pleased to present the opportunity to acquire the property located at 215 South Mullins Street in Mullins, South Carolina. The subject property consists of approximately 144,626 square feet of food processing space and is situated on 39.63 acres of land. The eight-building asset features 20,751 square feet of freezer and cooler space, steel and masonry construction, a clear height of 16, 10 dockhigh doors, four HVAC units, three-phase heavy power with 1,200 amps and 480 volts, and 129 parking spaces. Located just off U.S. Route 76, the property is 46 miles from Myrtle Beach, 29 miles east of Florence Regional Airport, and 17 miles from Inland Port Dillon. Formerly occupied by SOPAKCO, a world leader in meal ready-to-eat (MRE) products, the vacant property is ideal for a variety of food processing and cold storage uses. At \$29.39 per square foot, the property is priced well below replacement costs.

The subject property is located just outside of the Myrtle Beach market area. The city of Mullins maintains an inventory of 2.6 million square feet of industrial space. Due to the city's size, Mullins did not record any industrial activity (absorption or deliveries) during the first quarter of 2025. However, the city boasts an industrial vacancy rate of 5.0 percent, more than 200 basis points lower than the national average. With no industrial properties under construction, demand will continue to drive vacancies and rents in Mullins for the foreseeable future (CoStar).

Spanning across North Carolina and South Carolina along the eastern shoreline is Myrtle Beach. Historically, metro Myrtle Beach was built upon the rise of the tobacco industry in America, with the neighboring city of Mullins representing the largest producer and distributor of tobacco in the nation during the turn of the 20th century. Today, Myrtle Beach is a rapidly growing metropolitan area with a population of 519,000 residents. The local economy is anchored by tourism, supporting jobs in hospitality, entertainment, and food services, while technology and manufacturing are emerging sectors. The area boasts several higher education institutions and is a hub for golf tourism. Strong population and household growth, outpacing national averages, reflect Myrtle Beach's appeal for both new residents and entrepreneurs (Wikipedia, Marcus & Millichap).

PROPERTY DETAILS-

215 SOUTH MULLINS STREET, MULLINS, SC 29574

Number of Suites	1
Number of Buildings	8
Total Square Feet	144,626 SF
Warehouse Square Feet	32,170 SF
Office Square Feet	4,875 SF
Office Ratio	3.37%
Cold / Freezer Square Feet	20,751 SF
Year Built	1973
Lot Size	39.63 Acres
Clear Height	16'
Parking Spaces	129
Parking Surface	Concrete
Building Class	В
Tenancy	Owner-User
Dock-High Doors	10
Construction	Steel & Masonry
Power	1200a/480v 3p
Type of Lighting	Fluorescent
Zoning	Industrial
Roof Type	6 of 9 Roofs 60 MIL TPO 2 of 9 Roofs EPDM 1 of 9 Roofs Metal
Age/Condition of Roofs	6 of 9 Roofs < 10 Years 3 of 9 Roofs > 15 Years
HVAC Units	4
Age/Condition of HVAC	4-5 Years
Sprinklers	Wet
Submarket	Mullins
Market Vacancy	5.10%



OFFERING HIGHLIGHTS

MULLINS PROCESSING & COLD STORAGE - VACANT SALE

215 SOUTH MULLINS STREET, MULLINS, SC 29574

CITE

OFFERING PRICE

\$4,250,000

Offering Price	\$4,250,000
Total Square Feet	144,626
Price/SF	\$29.39
Tenancy	Vacant

			%			Annual			Pro Forma		
Tenant Name	Suite	Square Feet	Bldg Share	Lease Comm.	Dates Exp.	Rent per Sq. Ft.	Total Rent Per Month	Total Rent Per Year	Rent Per Year	Changes on	Lease Type
TBD	1	144,626	100.0%	3/1/26	3/1/31	\$0.00	\$0.00	\$0.00	\$578,504	Mar-2026	NNN
Total		144,626				\$0.00	\$0.00	\$0.00	\$578,504		
	Occupied Tenants: 0 Unoccupied Tenants: 1		Occupied GLA: 0.00%		Unoccupied G	LA: 100.00%					
			Total Current Rents: \$0 Occ		Occupied Curren	t Rents: \$0	Unoccupied C	urrent Rents: \$0			

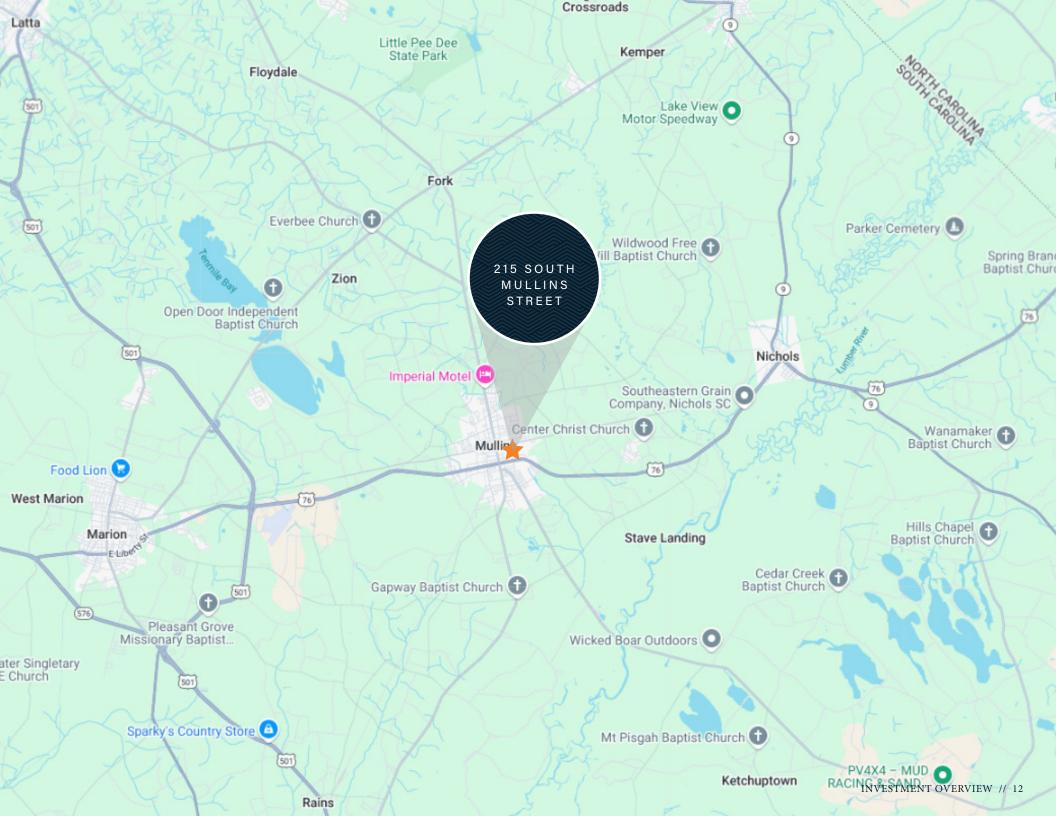


OPERATING STATEMENT -

Income	Current		Per SF	Pro Forma	Per SF	Notes
Scheduled Base Rental Income	0		0.00	578,504	4.00	
Expense Reimbursement Income						
Net Lease Reimbursement						
CAM	0		0.00	363,881	2.52	
Insurance	0		0.00	190,516	1.32	
Real Estate Taxes	0		0.00	154,006	1.06	
Total Reimbursement Income	\$0	0.0%	\$0.00	\$708,403	100.0% \$4.90	
Effective Gross Revenue	\$0		\$0.00	\$1,286,907	\$8.90	


Operating Expenses	Current	Per SF	Pro Forma	Per SF	
Electric	215,393	1.49	221,855	1.53	Grossed 3% Annually
Water & Sewer	42,512	0.29	43,787	0.30	Grossed 3% Annually
Repairs & Maintenance	49,307	0.34	50,786	0.35	Grossed 3% Annually
Utilities - Gas / Oil / Propane	46,071	0.32	47,453	0.33	Grossed 3% Annually
Insurance	184,967	1.28	190,516	1.32	Grossed 3% Annually
Real Estate Taxes	149,520	1.03	154,006	1.06	Grossed 3% Annually
Total Expenses	\$687,770	\$4.76	\$708,403	\$4.90	
Expenses as % of EGR	0.0%		55.0%		
Net Operating Income	-\$687,770	(\$4.76)	\$578,504	\$4.00	











MMCC—our fully integrated, dedicated financing arm—is committed to providing superior capital market expertise, precisely managed execution, and unparalleled access to capital sources, providing the most competitive rates and terms.

We leverage out prominent capital market relationships with commercial banks, life insurance companies, CMBS, private and public debt/equity funds, Fannie Mae, Freddie Mac, and HUD to provide our clients with the greatest range of financing options.

Our dedicated, knowledgeable experts understand the challenges of financing and work tirelessly to resolve all potential issues for the benefit of our clients.



1,249 Financing Transactions in 2024



National platform operating within the firm's brokerage offices



\$6.7 billion total national volume in 2024



Access to more capital sources than any other firm in the industry

WHY MMCC?

Optimum financing solutions to enhance value

Enhanced control through MMCC's ability to qualify investor finance contingencies.

Enhanced control through quickly identifying potential debt/equity sources, processing, and closing buyer's finance alternatives.

Enhanced control through MMCC's ability to monitor investor/due diligence and underwriting to ensure timely, predictable closings.

SECTION 2

MARKET OVERVIEW

Marcus & Millichap



MYRTLE BEACH South Carolina

The Myrtle Beach metro provides miles of shoreline, beachfront hotels, family-friendly attractions and a vibrant nightlife that attracts visitors and residents alike. The market is home to a variety of industries, including technology and tourism, and it is comprised of Brunswick County in North Carolina and Horry County in South Carolina. The area's five-year population expansion and household formation will far outpace the national rate of growth as quality of life considerations draw new residents.



GROWING TECHNOLOGY CENTER







HIGHER EDUCATION



METROPLEX GROWTH

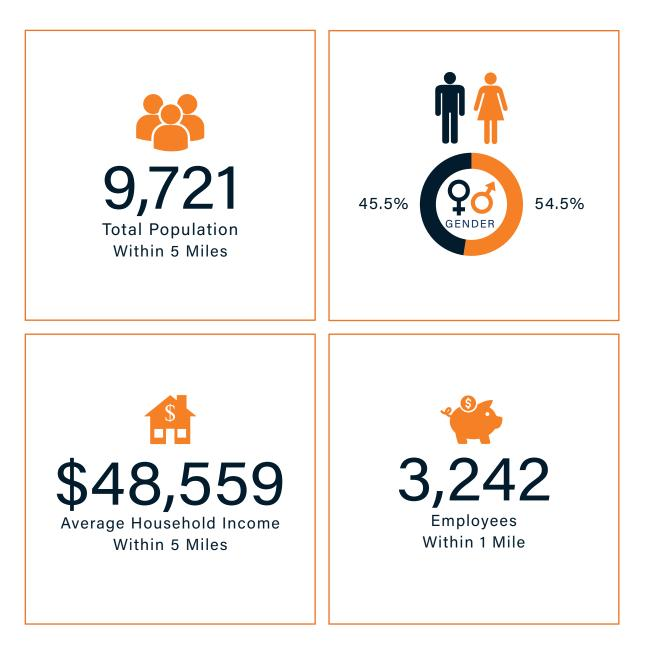
ECONOMY

The area's most significant industry is tourism, with a sizable portion of the population working in entertainment, accommodations and food services. Myrtle Beach is also home to approximately 90 golf courses, offering a wide selection for both professional players and amateur golfers. The market's economy is diversifying. The area has several manufacturing employers, including Conbraco Industries, Metglas and Precision Southeast. While many tourist locales still lag pre-health crisis revenues, Myrtle Beach hotels are forecast to achieve a new annual average occupancy record in 2024.





DEMOGRAPHICS





DEMOGRAPHICS -

POPULATION	1 Mile	3 Miles	5 Miles
2028 Projection			
Total Population	3,650	7,656	9,958
2023 Estimate			
Total Population	3,539	7,459	9,721
2020 Census			
Total Population	3,335	7,216	9,354
2010 Census			
Total Population	3,837	8,197	10,761
Daytime Population			
2023 Estimate	2,517	6,134	7,655
HOUSEHOLDS	1 Mile	3 Miles	5 Miles
2028 Projection			
Total Households	1,552	3,229	4,172
2023 Estimate			
Total Households	1,500	3,130	4,050
Average (Mean) Household Size	2.4	2.4	2.4
2020 Census			
Total Households	1,471	3,064	3,966
2010 Census			
Total Households	1,552	3,289	4,288

HOUSEHOLDS BY INCOME	1 Mile	3 Miles	5 Miles
2023 Estimate			
\$200,000 or More	0.9%	1.0%	1.0%
\$150,000-\$199,999	1.9%	2.2%	2.3%
\$100,000-\$149,999	6.5%	7.7%	8.1%
\$75,000-\$99,999	5.6%	7.0%	7.3%
\$50,000-\$74,999	15.4%	16.1%	16.3%
\$35,000-\$49,999	16.5%	16.4%	16.4%
\$25,000-\$34,999	10.6%	11.7%	12.7%
\$15,000-\$24,999	14.8%	13.5%	13.1%
Under \$15,000	27.8%	24.4%	23.0%
Average Household Income	\$44,035	\$47,476	\$48,559
Median Household Income	\$31,726	\$35,320	\$35,930
Per Capita Income	\$18,794	\$20,033	\$20,329
POPULATION PROFILE	1 Mile	3 Miles	5 Miles
Population By Age			
2023 Estimate Total Population	3,539	7,459	9,721
Under 20	26.9%	25.1%	24.6%
20 to 34 Years	17.1%	16.6%	16.6%
35 to 39 Years	5.1%	5.0%	5.0%
40 to 49 Years	10.4%	10.9%	11.1%
50 to 64 Years	19.5%	20.0%	20.2%
Age 65+	21.0%	22.5%	22.6%
Median Age	40.9	43.1	43.5
Population 25+ by Education Level			
2023 Estimate Population Age 25+	2,386	5,180	6,801
Elementary (0-8)	5.7%	5.9%	5.8%
Some High School (9-11)	15.3%	14.1%	14.1%
High School Graduate (12)	41.7%	42.2%	42.3%
Some College (13-15)	16.0%	15.6%	15.1%
Associate Degree Only	7.0%	7.8%	8.0%
Bachelor's Degree Only	9.1%	9.3%	9.6%
Graduate Degree	5.1%	5.0%	5.1%
Travel Time to Work			
Average Travel Time to Work in Minutes	35.0	33.0	33.0



MULLINS PROCESSING & COLD STORAGE 215 SOUTH MULLINS STREET MULLINS, SC 29574

PRESENTED BY

WILLIAM BALLARD

Associate Office & Industrial Division Chicago Office Office (312) 624-7035 William.Ballard@MarcusMillichap.com License: IL 212540

TYLER SHARP

Vice President of Investments Office & Industrial Division Chicago Office Office (312) 327-5446 Tyler.Sharp@MarcusMillichap.com License: IL 475.177869

ADAM ABUSHAGUR

Senior Managing Director Investments Office & Industrial Division Dallas Office Office (972) 755-5223 Adam.Abushagur@MarcusMillichap.com License: TX 661916

BROKER OF RECORD

BEN YELM

South Carolina Broker of Record 151 Meeting Street, Suite 450 Charleston, SC 29401 P: (843) 952-2300 Ben.Yelm@MarcusMillichap.com License #: 86628

Marcus Millichap