

### NON-ENDORSEMENT & DISCLAIMER NOTICE

### CONFIDENTIALITY & DISCLAIMER

The information contained in the following Marketing Brochure is proprietary and strictly confidential. It is intended to be reviewed only by the party receiving it from Marcus & Millichap and should not be made available to any other person or entity without the written consent of Marcus & Millichap. This Marketing Brochure has been prepared to provide summary, unverified information to prospective purchasers, and to establish only a preliminary level of interest in the subject property. The information contained herein is not a substitute for a thorough due diligence investigation. Marcus & Millichap has not made any investigation, and makes no warranty or representation, with respect to the income or expenses for the subject property, the future projected financial performance of the property, the size and square footage of the property and improvements, the presence or absence of contaminating substances, PCB's or asbestos, the compliance with State and Federal regulations, the physical condition of the improvements thereon, or the financial condition or business prospects of any tenant, or any tenant's plans or intentions to continue its occupancy of the subject property. The information contained in this Marketing Brochure has been obtained from sources we believe to be reliable; however, Marcus & Millichap has not verified, and will not verify, any of the information contained herein, nor has Marcus & Millichap conducted any investigation regarding these matters and makes no warranty or representation whatsoever regarding the accuracy or completeness of the information provided. All potential buyers must take appropriate measures to verify all of the information set forth herein. Marcus & Millichap is a service mark of Marcus & Millichap Real Estate Investment Services of Nevada, Inc.

### NON-ENDORSEMENT NOTICE

Marcus & Millichap is not affiliated with, sponsored by, or endorsed by any commercial tenant or lessee identified in this marketing package. The presence of any corporation's logo or name is not intended to indicate or imply affiliation with, or sponsorship or endorsement by, said corporation of Marcus & Millichap, its affiliates or subsidiaries, or any agent, product, service, or commercial listing of Marcus & Millichap, and is solely included for the purpose of providing tenant lessee information about this listing to prospective customers. Activity ID: ZAF0040451

### SPECIAL COVID-19 NOTICE

All potential buyers are strongly advised to take advantage of their opportunities and obligations to conduct thorough due diligence and seek expert opinions as they may deem necessary, especially given the unpredictable changes resulting from the continuing COVID-19 pandemic. Marcus & Millichap has not been retained to perform, and cannot conduct, due diligence on behalf of any prospective purchaser. Marcus & Millichap's principal expertise is in marketing investment properties and acting as intermediaries between buyers and sellers. Marcus & Millichap and its investment professionals cannot and will not act as lawyers, accountants, contractors, or engineers. All potential buyers are admonished and advised to engage other professionals on legal issues, tax, regulatory, financial, and accounting matters, and for questions involving the property's physical condition or financial outlook. Projections and pro forma financial statements are not guarantees and, given the potential volatility created by COVID-19, all potential buyers should be comfortable with and rely solely on their own projections, analyses, and decision-making.

The Texas Real Estate Commission (TREC) regulates real estate brokers and sales agents, real estate inspectors, home warranty companies, easement and right-of-way agents and timeshare interest providers. You can find more information and check the status of a license holder at www.trec.texas.gov. You can send a complaint against a license holder to TREC, a complaint form is available on the TREC website. TREC administers two recovery funds which may be used to satisfy a civil court judgment against a broker, sales agent, real estate inspector, or easement or right-of-way agent, if certain requirements are met. If you have questions or issues about the activities of a license holder, the complaint process or the recovery funds, please visit the website or contact TREC at:

Texas Real Estate Commission P.O. Box 12188 Austin, Texas 78711-2188 (512) 936-3000

ALL PROPERTY SHOWINGS ARE BY APPOINTMENT ONLY.
PLEASE CONSULT YOUR MARCUS & MILLICHAP AGENT FOR MORE DETAILS.

Marcus & Millichap

OFFICES THROUGHOUT THE U.S. AND CANADA www.marcusmillichap.com

# 27703 CALVERT ROAD TOMBALL, TX 77377

### PRESENTED BY

### JAMES DOWLER

Associate
Office & Industrial Division
Houston Office
Office (713) 452-4353
James.Dowler@MarcusMillichap.com
License: TX 787731

### TYLER RANFT

Senior Associate
Office & Industrial Division
Austin Office
Office (512) 338-7883
Tyler.Ranft@MarcusMillichap.com
License: TX 732964

### **DEBT CONTACT**

### FORD ROBERTS

Associate Director 3 Riverway, #800 Houston, TX 77056 Tel: (713) 239-0514 Ford.Roberts@MarcusMillichap.com







### TABLE OF CONTENTS

INVESTMENT OVERVIEW

**SECTION 1** 

Offering Summary • Property Details • Offering Highlights • Regional Map • Aerial Map Property Photos • Acquisition Financing

MARKET OVERVIEW
SECTION 2
Market Analysis • Demographic Analysis





## **SECTION 1**

INVESTMENT OVERVIEW



- 17,472-Square-Foot Industrial Property Situated on 1.76 Acres
- Features 20' Clear-Height, Four Drive-In Doors, and On-Site Retention Pond
- Excess Acreage Offers Outdoor Storage or Additional Development Opportunities
  - Secondary Access via Easement Provides Dual Ingress and Egress
  - Vacant Status Offers Attractive Opportunity for Owner Users and Investors
    - Proximity to Highway 99 and 249 in High-Growth Submarket
      - On-Site Septic System With Leach Field

Marcus & Millichap is pleased to present the opportunity to acquire the property located at 27703 Calvert Road in Tomball, Texas. The subject property consists of approximately 17,472 square feet of industrial space and is situated on 1.76 acres of land. The single-tenant asset features metal construction, a clear height of 20', four drive-in doors, and a covered outdoor storage area. Equipped with an on-site retention pond, the property is capable of storing excess water from rainfall and runoff. With a building coverage ratio of 20 percent, the property can easily accommodate outdoor storage or additional development. Located 33 miles northwest of Downtown Houston, the property has proximity to major thoroughfares including Texas State Highways 249 and 99. For sale as vacant, the property is ideal for owner use or as a lease-up investment opportunity.

The subject property is situated within the Northwest Highway 6 submarket with a sizeable 23.6 million square feet of industrial space. During the third quarter of 2024, the vacancy rate ticked up to 9.7 percent. While vacancies are above the market average, availability has significantly contracted from the 10-year high of 15.4 percent posted a year earlier. Despite the fall in vacancies, annual rent growth continued to decelerate to 1.0 percent in Q3 due to the overall economic environment. After experiencing an 18.4 percent increase in inventory in 2023, the Northwest Highway 6 submarket only has 146,000 square feet in the pipeline, representing less than 1.0 percent of inventory (CoStar).

As the fifth most populous metro area in the U.S., Houston houses over seven million people in southeastern Texas. The market is composed of nine counties: Harris, Galveston, Brazoria, Fort Bend, Chambers, Montgomery, Austin, Liberty and Waller. The Gulf of Mexico, which borders the metro to the southeast, provides access to markets around the world via the Port of Houston, making it a prime location for import/export. Houston's economy has diversified in recent years, with the healthcare and technology sectors showing strong growth. As Houston's population continues to grow, primarily to the northwest, many companies are expanding to the region to provide goods and services to the increasing population.

### PROPERTY DETAILS-

### 27703 CALVERT ROAD, TOMBALL, TX 77377

Number of Suites	1
Number of Buildings	2
Total Square Feet	17,472 SF
Year Built	1993
Lot Size	1.76 Acres
Type of Ownership	Fee Simple
Clear Height	20'
Parking Spaces	26
Parking Surface	Concrete
Building Class	С
Tenancy	Vacant
Drive-In Doors	4
Construction	Metal
Type of Lighting	LED
Roof Type	Metal
Age/Condition of Roofs	Good
HVAC Units	1
Age/Condition of HVAC	Good
Market	TX-Houston MSA
Submarket	Northwest Hwy 6
Market Vacancy	8.00%

This information has been secured from sources we believe to be reliable, but we make no representations or warranties, express or implied, as to the accuracy of the information. References to square footage or age are approximate. Buyer must verify the information and bears all risk for any inaccuracies. Marcus & Millichap is a service mark of Marcus & Millichap Real Estate Investment Services, Inc. © 2024 Marcus & Millichap. All rights reserved. (Activity ID: ZAF0040451)





### 27703 CALVERT ROAD

TOMBALL, TX 77377

### OFFERING PRICE

\$1,750,000

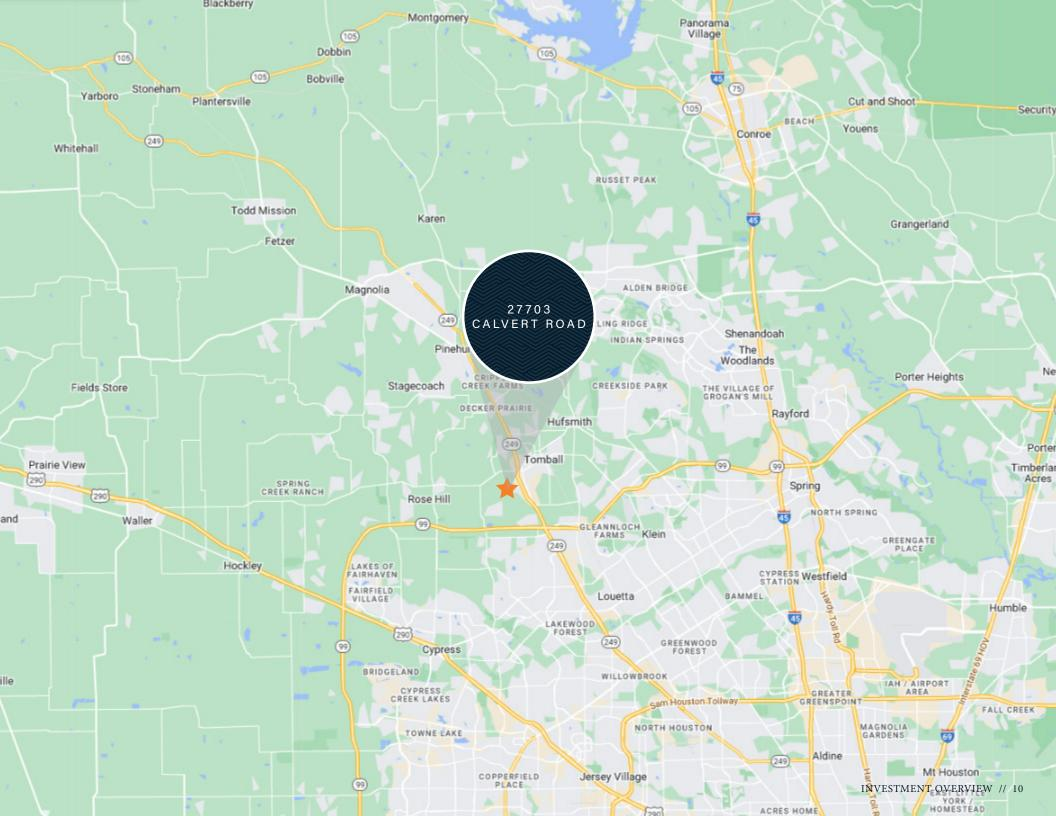
Offering Price	\$1,750,000
Price/SF	\$100.16
Total Square Feet	17,472
Tenancy	Single
Occupancy	0.00%

### FINANCING

Loan Amount	\$1,225,000
Loan Type	New
Interest Rate	6.70%
Amortization	25 Years
Year Due	2034

Loan information is subject to change. Contact your Marcus & Millichap Capital Corporation representative.

This information has been secured from sources we believe to be reliable, but we make no representations or warranties, express or implied, as to the accuracy of the information. References to square footage or age are approximate. Buyer must verify the information and bears all risk for any inaccuracies. Marcus & Millichap is a service mark of Marcus & Millichap Real Estate Investment Services, Inc. @ 2024 Marcus & Millichap. All rights reserved. (Activity ID: ZAF0040451)











### CAPABILITIES-

MMCC—our fully integrated, dedicated financing arm—is committed to providing superior capital market expertise, precisely managed execution, and unparalleled access to capital sources, providing the most competitive rates and terms.

We leverage out prominent capital market relationships with commercial banks, life insurance companies, CMBS, private and public debt/equity funds, Fannie Mae, Freddie Mac, and HUD to provide our clients with the greatest range of financing options.

Our dedicated, knowledgeable experts understand the challenges of financing and work tirelessly to resolve all potential issues for the benefit of our clients.



Closed 2,143 debt and equity financings in 2023



National platform operating within the firm's brokerage offices



\$86.3 billion total national volume in 2023



Access to more capital sources than any other firm in the industry


# WHY MMCC?

Optimum financing solutions to enhance value

Enhanced control through MMCC's ability to qualify investor finance contingencies

Enhanced control through quickly identifying potential debt/equity sources, processing, and closing buyer's finance alternatives

Enhanced control through MMCC's ability to monitor investor/due diligence and underwriting to ensure timely, predictable closings



## SECTION 2

MARKET OVERVIEW





# HOUSTON TEXAS

As the fifth-most populous metro area in the United States, Houston houses more than 7.3 million people in southeastern Texas. Roughly one-third of residents live in the city of Houston. The market is composed of nine counties: Harris, Galveston, Brazoria, Fort Bend, Chambers, Montgomery, Austin, Liberty and Waller. The Gulf of Mexico, which borders the metro to the southeast, provides access to markets around the world via the Port of Houston, making it a prime location for exports. Local industries have diversified from oil to technology and health care. Many companies provide goods and services for the large population growth, which has sprawled primarily to the north and west.



CORPORATE GROWTH



LOW COST OF LIVING, DOING BUSINESS



HIGHER EDUCATION



### **ECONOMY**

The economy is diversifying to include biotechnology, distribution, nanotechnology and logistics. The metro remains the center of energy production. Local product manufacturing is a large segment of the economy and includes paper, electrical and electronic machinery, iron, steel and petrochemicals. Health care is gaining economic prominence. Specialized medical education and training institutions boost the economy and supply a growing hospital system. The Port of Houston is one of the country's busiest for exports, supplying thousands of jobs and generating billions of dollars in revenue.



**MANUFACTURING** 



**PROFESSIONAL AND BUSINESS SERVICES** 



**GOVERNMENT** 



LEISURE AND HOSPITALITY



**FINANCIAL ACTIVITIES** 



TRADE, TRANSPORTATION, AND UTILITIES



CONSTRUCTION

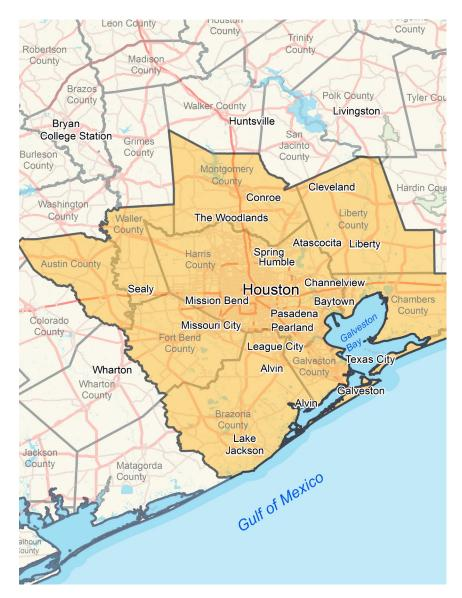


**HEALTH SERVICES** 





OTHER SERVICES



### **DEMOGRAPHICS**

The Houston metro is expected to add 700,800 people through 2027, translating to the formation of roughly 260,000 households, generating demand for housing. The homeownership rate of 61 percent trails the national rate of 64 percent. The median home price of roughly \$341,000 is \$44,000 below the U.S. average. The metro's median household income exceeds \$67,700, surpassing the national rate by roughly \$1,300.

POPULATION 7.5 M GROWTH 2022-2027\* 9.6%

HOUSEHOLDS

2.6 M

GROWTH 2022-2027\*

10.0%

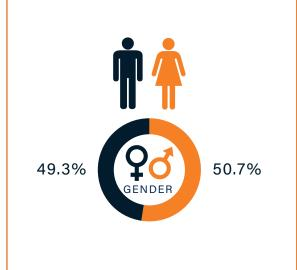
MEDIAN AGE 35.0 U.S. MEDIAN 38.6 MEDIAN HOUSEHOLD INCOME
\$67,700
U.S. MEDIAN
\$66,400

### **QUALITY OF LIFE**

The metropolitan area's favorable location and climate translates to an abundance of outdoor activities. More than a dozen state parks and recreation areas lie within a short drive of Houston's city limits, as well as more than 500 local parks and open spaces, various cultural venues and museums. Johnson Space Center is a popular tourist and educational destination. The metropolitan area is also known internationally for its medical community and is home to Texas Medical Center, the largest of its kind in the world. Houston hosts four professional sports teams: the Houston Texans, the Houston Astros, the Houston Rockets and the Houston Dynamo.











### DEMOGRAPHICS-

POPULATION	1 Mile	3 Miles	5 Miles
2028 Projection			
Total Population	940	24,516	112,296
2023 Estimate			
Total Population	895	22,607	100,599
2020 Census			
Total Population	905	22,436	97,083
2010 Census			
Total Population	723	16,756	62,693
Daytime Population			
2023 Estimate	2,087	39,020	86,194
HOUSEHOLDS	1 Mile	3 Miles	5 Miles
2028 Projection			
Total Households	340	9,509	39,017
2023 Estimate			
Total Households	320	8,725	34,859
Average (Mean) Household Size	2.6	2.6	2.9
2020 Census			
Total Households	309	8,249	32,292
2010 Census			
Total Households	246	6,441	21,561

HOUSEHOLDS BY INCOME	1 Mile	3 Miles	5 Miles
2023 Estimate			
\$200,000 or More	12.0%	14.1%	16.8%
\$150,000-\$199,999	5.7%	6.5%	9.3%
\$100,000-\$149,999	15.9%	16.3%	20.7%
\$75,000-\$99,999	9.0%	9.6%	11.5%
\$50,000-\$74,999	15.1%	14.2%	14.8%
\$35,000-\$49,999	10.7%	9.6%	8.8%
\$25,000-\$34,999	9.5%	8.5%	6.0%
\$15,000-\$24,999	9.9%	10.0%	5.9%
Under \$15,000	12.1%	11.3%	6.4%
Average Household Income	\$107,504	\$118,107	\$140,290
Median Household Income	\$59,196	\$66,486	\$92,796
Per Capita Income	\$38,876	\$45,822	\$48,688
POPULATION PROFILE	1 Mile	3 Miles	5 Miles
Population By Age			
2023 Estimate Total Population	895	22,607	100,599
Under 20	27.5%	26.8%	31.3%
20 to 34 Years	18.5%	18.7%	17.4%
35 to 39 Years	6.3%	6.2%	6.9%
40 to 49 Years	13.6%	13.5%	14.5%
50 to 64 Years	18.6%	18.6%	17.7%
Age 65+	15.4%	16.3%	12.2%
Median Age	38.2	38.7	36.0
Population 25+ by Education Level			
2023 Estimate Population Age 25+	594	15,164	63,310
Elementary (0-8)	8.7%	5.1%	3.8%
Some High School (9-11)	7.6%	6.6%	4.7%
High School Graduate (12)	30.1%	26.9%	22.8%
Some College (13-15)	19.1%	19.9%	20.3%
Associate Degree Only	5.6%	7.2%	8.0%
Bachelor's Degree Only	20.1%	23.6%	28.5%
Graduate Degree	8.8%	10.6%	11.9%
Travel Time to Work			
Average Travel Time to Work in Minutes	33.0	33.0	35.0



This information has been secured from sources we believe to be reliable, but we make no representations or warranties, express or implied, as to the accuracy of the information. References to square footage or age are approximate. Buyer must verify the information and bears all risk for any inaccuracies. Marcus & Millichap is a service mark of Marcus & Millichap Real Estate Investment Services, Inc. © 2024 Marcus & Millichap. All rights reserved. (Activity ID: ZAF0040451)



### INFORMATION ABOUT BROKERAGE SERVICES

Texas law requires all real estate license holders to give the following information about brokerage services to prospective buyers, tenants, sellers and landlords.

11-2-2015

### TYPES OF REAL ESTATE LICENSE HOLDERS:

- A BROKER is responsible for all brokerage activities, including acts performed by sales agents sponsored by the broker.
- A SALES AGENT must be sponsored by a broker and works with clients on behalf of the broker.

A BROKER'S MINIMUM DUTIES REQUIRED BY LAW (A client is the person or party that the broker represents):

- Put the interests of the client above all others, including the broker's own interests;
- Inform the client of any material information about the property or transaction received by the broker;
- Answer the client's questions and present any offer to or counter-offer from the client; and
- Treat all parties to a real estate transaction honestly and fairly.

#### A LICENSE HOLDER CAN REPRESENT A PARTY IN A REAL ESTATE TRANSACTION:

AS AGENT FOR OWNER (SELLER/LANDLORD): The broker becomes the property owner's agent through an agreement with the owner, usually in a written listing to sell or property management agreement. An owner's agent must perform the broker's minimum duties above and must inform the owner of any material information about the property or transaction known by the agent, including information disclosed to the agent or subagent by the buyer or buyer's agent.

AS AGENT FOR BUYER/TENANT: The broker becomes the buyer/tenant's agent by agreeing to represent the buyer, usually through a written representation agreement. A buyer's agent must perform the broker's minimum duties above and must inform the buyer of any material information about the property or transaction known by the agent, including information disclosed to the agent by the seller or seller's agent.

AS AGENT FOR BOTH - INTERMEDIARY: To act as an intermediary between the parties the broker must first obtain the written agreement of each party to the transaction. The written agreement must state who will pay the broker and, in conspicuous bold or underlined print, set forth the broker's obligations as an intermediary. A broker who acts as an intermediary:

- Must treat all parties to the transaction impartially and fairly;
- May, with the parties' written consent, appoint a different license holder associated with the broker to each party (owner and buyer) to communicate with, provide opinions and advice to, and carry out the instructions of each party to the transaction.
- Must not, unless specifically authorized in writing to do so by the party, disclose:
- that the owner will accept a price less than the written asking price;
- that the buyer/tenant will pay a price greater than the price submitted in a written offer; and
- . any confidential information or any other information that a party specifically instructs the broker in writing not to disclose, unless required to do so by law.

AS SUBAGENT: A license holder acts as a subagent when aiding a buyer in a transaction without an agreement to represent the buyer. A subagent can assist the buyer but does not represent the buyer and must place the interests of the owner first.

TO AVOID DISPUTES, ALL AGREEMENTS BETWEEN YOU AND A BROKER SHOULD BE IN WRITING AND CLEARLY ESTABLISH:

- The broker's duties and responsibilities to you, and your obligations under the representation agreement.
- Who will pay the broker for services provided to you, when payment will be made and how the payment will be calculated.

LICENSE HOLDER CONTACT INFORMATION: This notice is being provided for information purposes. It does not create an obligation for you to use the broker's services. Please acknowledge receipt of this notice below and retain a copy for your records.

MARCUS & MILLICHAP	9002994	TIM.SPECK@MARCUSMILLICHAP.COM	972-755-5200
Licensed Broker /Broker Firm Name or Primary Assumed Business Name	License No.	Email	Phone
TIM A. SPECK	432723	TIM.SPECK@MARCUSMILLICHAP.COM	972-755-5200
Designated Broker of Firm	License No.	Email	Phone
TIM A. SPECK	432723	TIM.SPECK@MARCUSMILLICHAP.COM	972-755-5200
Licensed Supervisor of Sales Agent/Associate	License No.	Email	Phone
ADAM ABUSHAGUR	661916	ADAM.ABUSHAGUR@MARCUSMILLICHAP.COM	972-755-5223
Sales Agent/Associate's Name	License No.	Email	Phone
Buyer/Tenant/Seller/Landlord Init	ials		_



### PRESENTED BY

### JAMES DOWLER

Associate
Office & Industrial Division
Houston Office
Office (713) 452-4353
James.Dowler@MarcusMillichap.com
License: TX 787731

### TYLER RANFT

Senior Associate
Office & Industrial Division
Austin Office
Office (512) 338-7883
Tyler.Ranft@MarcusMillichap.com
License: TX 732964

### DEBT CONTACT

### FORD ROBERTS

Associate Director 3 Riverway, #800 Houston, TX 77056 Tel: (713) 239-0514 Ford.Roberts@MarcusMillichap.com