

NON-ENDORSEMENT & DISCLAIMER NOTICE

CONFIDENTIALITY & DISCLAIMER

The information contained in the following Marketing Brochure is proprietary and strictly confidential. It is intended to be reviewed only by the party receiving it from Marcus & Millichap and should not be made available to any other person or entity without the written consent of Marcus & Millichap. This Marketing Brochure has been prepared to provide summary, unverified information to prospective purchasers, and to establish only a preliminary level of interest in the subject property. The information contained herein is not a substitute for a thorough due diligence investigation. Marcus & Millichap has not made any investigation, and makes no warranty or representation, with respect to the income or expenses for the subject property, the future projected financial performance of the property, the size and square footage of the property and improvements, the presence or absence of contaminating substances, PCB's or asbestos, the compliance with State and Federal regulations, the physical condition of the improvements thereon, or the financial condition or business prospects of any tenant, or any tenant's plans or intentions to continue its occupancy of the subject property. The information contained in this Marketing Brochure has been obtained from sources we believe to be reliable; however, Marcus & Millichap has not verified, and will not verify, any of the information contained herein, nor has Marcus & Millichap conducted any investigation regarding these matters and makes no warranty or representation whatsoever regarding the accuracy or completeness of the information provided. All potential buyers must take appropriate measures to verify all of the information set forth herein. Marcus & Millichap is a service mark of Marcus & Millichap Real Estate Investment Services, Inc.

NON-ENDORSEMENT NOTICE

Marcus & Millichap is not affiliated with, sponsored by, or endorsed by any commercial tenant or lessee identified in this marketing package. The presence of any corporation's logo or name is not intended to indicate or imply affiliation with, or sponsorship or endorsement by, said corporation of Marcus & Millichap, its affiliates or subsidiaries, or any agent, product, service, or commercial listing of Marcus & Millichap, and is solely included for the purpose of providing tenant lessee information about this listing to prospective customers. Activity ID: ZAF0050526

SPECIAL COVID-19 NOTICE

All potential buyers are strongly advised to take advantage of their opportunities and obligations to conduct thorough due diligence and seek expert opinions as they may deem necessary, especially given the unpredictable changes resulting from the continuing COVID-19 pandemic. Marcus & Millichap has not been retained to perform, and cannot conduct, due diligence on behalf of any prospective purchaser. Marcus & Millichap's principal expertise is in marketing investment properties and acting as intermediaries between buyers and sellers. Marcus & Millichap and its investment professionals cannot and will not act as lawyers, accountants, contractors, or engineers. All potential buyers are admonished and advised to engage other professionals on legal issues, tax, regulatory, financial, and accounting matters, and for questions involving the property's physical condition or financial outlook. Projections and pro forma financial statements are not guarantees and, given the potential volatility created by COVID-19, all potential buyers should be comfortable with and rely solely on their own projections, analyses, and decision-making.

ALL PROPERTY SHOWINGS ARE BY APPOINTMENT ONLY.
PLEASE CONSULT YOUR MARCUS & MILLICHAP AGENT FOR MORE DETAILS.

Marcus & Millichap

OFFICES THROUGHOUT THE U.S. AND CANADA www.marcusmillichap.com

28064 STATE HIGHWAY 33 CASHION, OK 73016

PRESENTED BY

ALYSSA TOMBACK

Senior Associate
Office & Industrial Division
Denver Office
Office (303) 328-2016
Alyssa.Tomback@MarcusMillichap.com
License: CO 100087968

THIMY MORAITIS

Associate
Office & Industrial Division
Denver Office
Office (303) 328-2037
Thimy.Moraitis@MarcusMillichap.com
License: CO 100088159

ADAM ABUSHAGUR

Senior Managing Director Investments
Office & Industrial Division
Dallas Office
Office (972) 755-5223
Adam.Abushagur@marcusmillichap.com
License TX 661916

BROKER OF RECORD

DEBT CONTACT

STEVE GREER

Oklahoma Broker of Record 629 West Main Street, Suite 107 Oklahoma City, OK 73102 Tel: (225) 376-6800 Steve.Greer@MarcusMillichap.com License #: 206118

DUKE DENNIS

Associate Director Capital Markets 300 Throckmorton St, Suite 1500 Fort Worth, TX 76102 Tel: (817) 932-6172 Duke.Dennis@MarcusMillichap.com







TABLE OF CONTENTS


INVESTMENT OVERVIEW
SECTION 1
Offering Summary • Property Details • Offering

Highlights • Rent Roll • Operating Statement
Regional Map • Aerial Map • Property Photos
Acquisition Financing

MARKET OVERVIEW SECTION 2
Market Analysis • Demographic Analysis



Marcus & Millichap



SECTION 1

INVESTMENT OVERVIEW

Marcus & Millichap



- 46,800 Square Feet of Fully Occupied Multi-Tenant Warehouses
 - Comprised of Stand Alone Small-Bay Buildings
- Property Sits on 15 Acres for Avenues of Future Development
 - Current On Site Management for Non-Local Investors
- Property Sits in Close Proximity to Highway 33 and Highway 74 for Distribution

Marcus & Millichap is pleased to present the opportunity to acquire the property located at 28064 State Highway 33 in Cashion, Oklahoma. The subject property consists of approximately 46,800 square feet of industrial space and is situated on 15 acres of land. The multi-tenant asset features 10 medical cannabis cultivation facilities, and 600 square feet of living space. Fully occupied at the time of listing, the tenants are structured on short-term staggered leases, allowing investors to increase value while generating consistent cash flow. Non-local investors can be assisted by the current on-site management team. With ample land, the property can easily accommodate additional development. Situated just off State Highway 33, the property has proximate access to State Highway 74 (South Portland Avenue) for easy distribution.

Located 38 miles north of Oklahoma City, the subject property sits adjacent to the Logan County submarket. Logan County is a small submarket, containing about 1.9 million square feet of industrial space, consisting mostly of logistics facilities. Following the nationwide trend, the vacancy rate in Logan County climbed to a 10-year high at 6.5 percent at the midway point of 2024 as new supply has outpaced positive net absorption year-to-date. With market rents peaking in Q1 at about \$9.70 per square foot, annual rent growth slowed to 1.4 percent the following quarter, representing the slowest pace since late 2011. With 26,600 square feet of industrial space under construction at the start of Q3 (representing only 1.4 percent of inventory), demand will be the biggest factor impacting vacancies and rent growth going forward (CoStar).

With the population growing nearly 18 percent over the last decade to 681,054 residents, Oklahoma City is the largest city in the state of Oklahoma. The metro area houses 1.4 million people and is currently growing at 4.8 percent each year (U.S. Census Bureau). Commonly known as "OKC", the local economy is anchored by the energy, government, and healthcare industries. Major employers include Chesapeake Energy, Devon Energy, Integris Health, and Mercy Hospital. The presence of the state capital and the Tinker Air Force Base makes the government a major employer and contributor to the local economy. At nearly 15 percent below the national average, residents enjoy a low cost of living given its size (Best Places). The NBA's Thunder often serves as the centerpiece of entertainment as the sole professional team in Oklahoma City.

PROPERTY DETAILS-

28064 STATE HIGHWAY 33, CASHION, OKLAHOMA 73016

Number of Suites	13
Number of Buildings	13
Total Square Feet	46,800
Year Built	2020
Lot Size	15 Acres
Type of Ownership	Fee Simple
Clear Height	20' (A, B, C, D), 18.75' (E, F, G, H), 16' (I & J), 15.75' (N)
Parking Surface	Stabalized Land
Building Class	С
Tenancy	Single
Grade Level Doors	4 (14' x 12') and 4 (6.6' x 6')
Construction	Metal
Power	3 Phase/5,000 Amps
Type of Lighting	LED
Roof Type	Pitched Metal
HVAC Units	12 Units (A, B, C, D), 8 Units (E, I, J), 10 Units (F & J), 3 Units (N)
Age/Condition of HVAC	2020

This information has been secured from sources we believe to be reliable, but we make no representations or warranties, express or implied, as to the accuracy of the information. References to square footage or age are approximate. Buyer must verify the information and bears all risk for any inaccuracies. Marcus & Millichap is a service mark of Marcus & Millichap Real Estate Investment Services, Inc. © 2024 Marcus & Millichap. All rights reserved. (Activity ID: ZAF0050526)





28064 STATE HIGHWAY 33

CASHION, OKLAHOMA 73016

OFFERING PRICE

CAP RATE

PRO-FORMA CAP RATE

\$2,995,000

21.20%

21.36%

\$2,995,000
21.20%
21.36%
\$64.00
46,800
\$16.18
Full Service Gross
Month-to-Month
Multi
100.00%

This information has been secured from sources we believe to be reliable, but we make no representations or warranties, express or implied, as to the accuracy of the information. References to square footage or age are approximate. Buyer must verify the information and bears all risk for any inaccuracies. Marcus & Millichap is a service mark of Marcus & Millichap Real Estate Investment Services, Inc. © 2024 Marcus & Millichap. All rights reserved. (Activity ID: ZAF0050526)

Tenant Name	Suite	Square Feet	% Bldg Share	Lease Comm.	e Dates Exp.	Annual Rent per Sq. Ft.	Total Rent Per Month	Total Rent Per Year	Pro Forma Rent Per Year	Changes on	Lease Type	Renewal Options and Option Year Rental Information
Tenant 1	BLDG A	6,000	12.8%	5/1/21	M-T-M	\$16.00	\$8,000	\$96,000	\$96,000	N/A	Gross	-
Tenant 1	BLDG B	6,000	12.8%	5/1/21	M-T-M	\$16.00	\$8,000	\$96,000	\$96,000	N/A	Gross	-
Tenant 2	BLDG C	6,000	12.8%	1/21/21	M-T-M	\$13.00	\$6,500	\$78,000	\$78,000	N/A	Gross	-
Tenant 2	BLDG D	6,000	12.8%	1/1/21	M-T-M	\$13.00	\$6,500	\$78,000	\$78,000	N/A	Gross	-
Tenant 3	BLDG E	4,800	10.3%	4/1/21	M-T-M	\$16.25	\$6,500	\$78,000	\$78,000	N/A	Gross	-
Tenant 3	BLDG F	4,800	10.3%	4/1/21	M-T-M	\$16.25	\$6,500	\$78,000	\$78,000	N/A	Gross	-
Tenant 4	BLDG G	4,800	10.3%	4/1/21	M-T-M	\$16.25	\$6,500	\$78,000	\$78,000	N/A	Gross	-
Tenant 4	BLDG H	4,800	10.3%	5/1/21	M-T-M	\$16.25	\$6,500	\$78,000	\$78,000	N/A	Gross	-
Tenant 5	I - GRND Lease	0	0.0%	7/1/21	6/30/31	\$0.00	\$1,500	\$18,000	\$18,000	N/A	Gross	One (1) 10-Year Renewal Option with a 10% Increase
Tenant 5	J - GRND Lease	0	0.0%	7/1/21	6/30/31	\$0.00	\$1,500	\$18,000	\$18,000	N/A	Gross	One (1) 10-Year Renewal Option with a 10% Increase
Tenant 6	Bldg K	0	0.0%	-	M-T-M	\$0.00	\$1,300	\$15,600	\$15,600	N/A	Gross	-
Vacant	L - RV Space	0	0.0%	-	-	\$0.00	\$0.00	\$0.00	\$4,800	Jan-2025	Gross	-
Tenant 7	BLDG M	600	1.3%	-	M-T-M	\$16.00	\$800	\$9,600	\$9,600	N/A	Gross	-
Tenant 8	BLDG N	3,000	6.4%	5/1/21	M-T-M	\$12.00	\$3,000	\$36,000	\$36,000	N/A	Gross	-
Total		46,800				\$16.18	\$63,100	\$757,200	\$762,000			
	Occupied Tenants: 13 Unoccupied Tenants: 1 Occupied GLA: 100.00%		00.00%	Unoccupied GLA: 0.00%								
	Total Current Rents: \$63,100			Occupied Current	Rents: \$63,100	Unoccupied Curre	nt Rents: \$0					

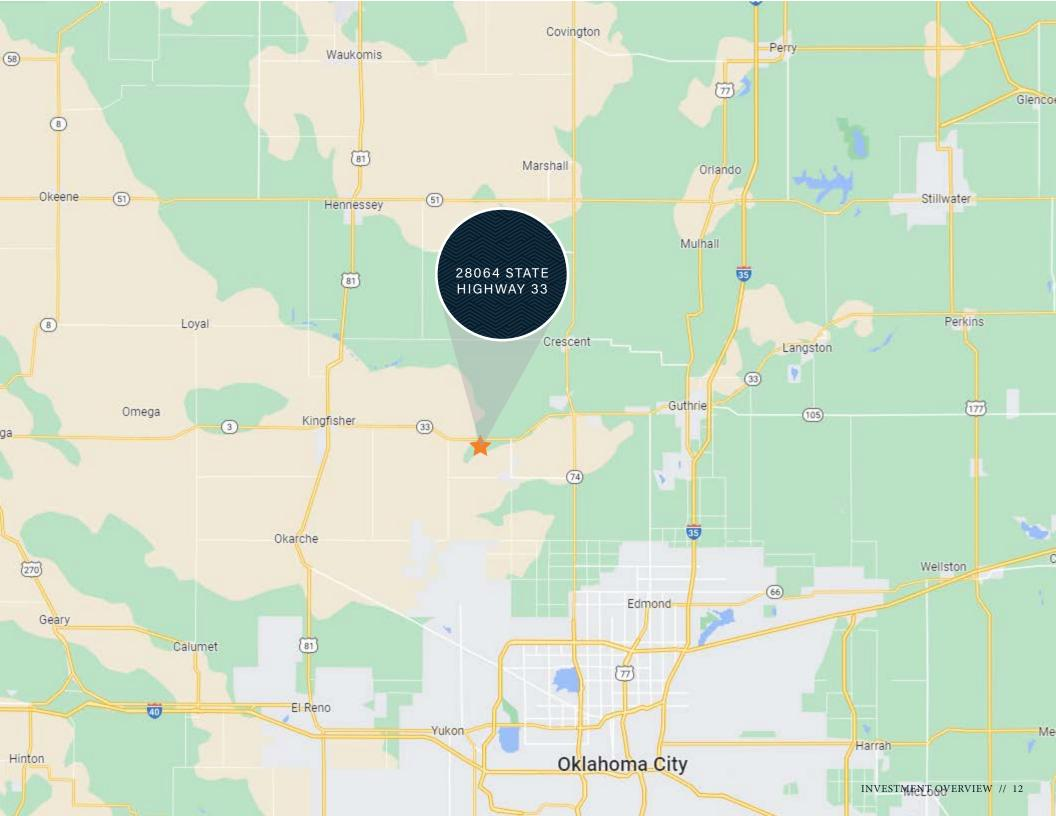


This information has been secured from sources we believe to be reliable, but we make no representations or warranties, express or implied, as to the accuracy of the information. References to square footage or age are approximate. Buyer must verify the information and bears all risk for any inaccuracies. Marcus & Millichap is a service mark of Marcus & Millichap. Real Estate Investment Services, Inc. © 2024 Marcus & Millichap. All rights reserved. (Activity ID: ZAF0050526)

Income	Current		Per SF	Pro Forma		Per SF
Scheduled Base Rental Income	757,200		16.18	762,000		16.28
Expense Reimbursement Income						
Net Lease Reimbursement						
Total Reimbursement Income	\$0	0.0%	\$0.00	\$0	0.0%	\$0.00
Effective Gross Revenue	\$757,200		\$16.18	\$762,000		\$16.28

Operating Expenses	Current		Per SF	Pro Forma	Per SF
Electric	1,566		0.03	1,566	0.03
Water	12,381		0.26	12,381	0.26
Trash Removal	2,148		0.05	2,148	0.05
Repairs & Maintenance	12,000		0.26	12,000	0.26
Insurance	12,965		0.28	12,965	0.28
Real Estate Taxes	51,085		1.09	51,085	1.09
Management Fee	30,000	4.0%	0.64	30,000 3.9	% 0.64
Total Expenses	\$122,145		\$2.61	\$122,145	\$2.61
Expenses as % of EGR	16.1%			16.0%	
Net Operating Income	\$635,055		\$13.57	\$639,855	\$13.67













CAPABILITIES-

MMCC—our fully integrated, dedicated financing arm—is committed to providing superior capital market expertise, precisely managed execution, and unparalleled access to capital sources, providing the most competitive rates and terms.

We leverage out prominent capital market relationships with commercial banks, life insurance companies, CMBS, private and public debt/equity funds, Fannie Mae, Freddie Mac, and HUD to provide our clients with the greatest range of financing options.

Our dedicated, knowledgeable experts understand the challenges of financing and work tirelessly to resolve all potential issues for the benefit of our clients.



Closed 2,143 debt and equity financings in 2023



National platform operating within the firm's brokerage offices



\$86.3 billion total national volume in 2023



Access to more capital sources than any other firm in the industry


WHY MMCC?

Optimum financing solutions to enhance value

Enhanced control through MMCC's ability to qualify investor finance contingencies

Enhanced control through quickly identifying potential debt/equity sources, processing, and closing buyer's finance alternatives

Enhanced control through MMCC's ability to monitor investor/due diligence and underwriting to ensure timely, predictable closings



SECTION 2

MARKET OVERVIEW

Marcus & Millichap





OKLAHOMA CITY OKLAHOMA

Home to the state's capital, the Oklahoma City metro is situated in the central portion of the state and is composed of seven counties: Oklahoma, Grady, Canadian, Cleveland, Logan, McClain and Lincoln. The metro is expected to add 49,000 people over the next five years, resulting in the addition of 22,000 households. Three cities have local populations exceeding 95,000, including Oklahoma City, Norman and Edmond. The metro is home to the Oklahoma City Thunder NBA team and the University of Oklahoma in Norman.



GROWING ENERGY AND ALTERNATIVE-ENERGY INDUSTRY



DIVERSE EMPLOYMENT OPPORTUNITIES



POPULATION GAINS



ECONOMY

The energy industry continues to be a major economic driver. Chesapeake Energy Corporation and Devon Energy are based locally. Other large regional employers in the energy sector include OG&E Energy and Continental Resources. A large number of jobs are attributed to the government segment. Employers include the State of Oklahoma, Tinker Air Force Base and the FAA Mike Monroney Aeronautical Center. Other major employers in the metro include MSDG Elizabethtown, LLC, INTEGRIS Health Edmond Hospital, the University of Oklahoma, World Trading Company, Inc., Artemis Management, LLC and Firehouse Subs, Inc.

POPULATION

1.4 M

GROWTH 2023-2028*

3.5% HOUSEHOLDS

567K

GROWTH 2023-2028*

3.9% MEDIAN AGE

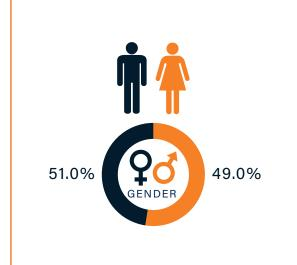
36.0

U.S. MEDIAN

38.7 MEDIAN HOUSEHOLD INCOME \$61,200
U.S. Median \$68,500











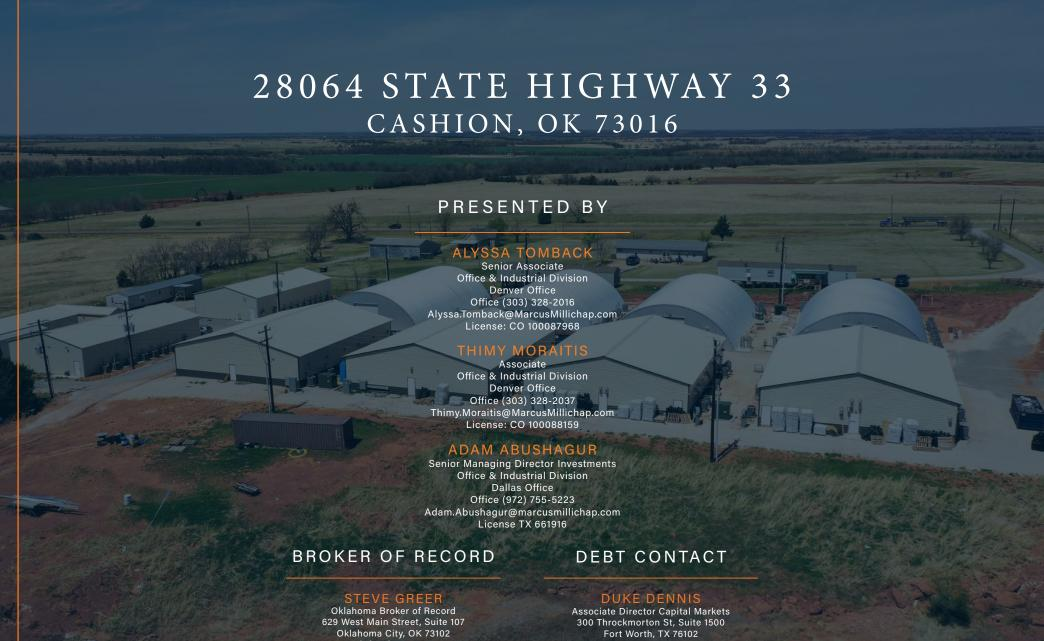
DEMOGRAPHICS-

POPULATION	1 Mile	3 Miles	5 Miles
2028 Projection			
Total Population	2	499	1,711
2023 Estimate			
Total Population	2	504	1,719
2020 Census			
Total Population	2	546	1,828
2010 Census			
Total Population	2	470	1,641
Daytime Population			
2023 Estimate	2	397	1,481
HOUSEHOLDS	1 Mile	3 Miles	5 Miles
2028 Projection			
Total Households	3	216	744
2023 Estimate			
Total Households	3	218	746
Average (Mean) Household Size	2.5	2.5	2.5
2020 Census			
Total Households	3	218	746
2010 Census			
Total Households	2	203	709

HOUSEHOLDS BY INCOME	1 Mile	3 Miles	5 Miles
2023 Estimate			
\$200,000 or More	2.2%	3.8%	4.6%
\$150,000-\$199,999	4.1%	7.2%	6.5%
\$100,000-\$149,999	16.2%	16.4%	16.3%
\$75,000-\$99,999	23.9%	21.3%	19.6%
\$50,000-\$74,999	19.2%	17.5%	18.1%
\$35,000-\$49,999	10.3%	9.4%	10.3%
\$25,000-\$34,999	10.6%	9.0%	9.5%
\$15,000-\$24,999	5.2%	8.8%	8.1%
Under \$15,000	8.3%	6.5%	7.1%
Average Household Income	\$80,075	\$86,493	\$87,264
Median Household Income	\$70,806	\$73,378	\$70,963
Per Capita Income	\$110,772	\$37,379	\$37,862
POPULATION PROFILE	1 Mile	3 Miles	5 Miles
Population By Age			
2023 Estimate Total Population	2	504	1,719
Under 20	29.5%	25.7%	27.0%
20 to 34 Years	15.2%	12.7%	13.9%
35 to 39 Years	7.2%	6.5%	6.8%
40 to 49 Years	14.4%	14.0%	14.1%
50 to 64 Years	18.5%	22.0%	20.5%
Age 65+	15.2%	19.1%	17.8%
Median Age	38.7	43.7	41.6
Population 25+ by Education Level			
2023 Estimate Population Age 25+	1	351	1,167
Elementary (0-8)	1.2%	1.5%	1.9%
Some High School (9-11)	5.4%	5.5%	5.8%
High School Graduate (12)	31.9%	34.1%	34.2%
Some College (13-15)	25.0%	21.7%	22.6%
Associate Degree Only	13.2%	9.6%	10.5%
Bachelor's Degree Only	18.0%	19.6%	17.9%
Graduate Degree	5.3%	8.1%	7.1%
Travel Time to Work			
Average Travel Time to Work in Minutes	35.0	33.0	33.0



This information has been secured from sources we believe to be reliable, but we make no representations or warranties, express or implied, as to the accuracy of the information. References to square footage or age are approximate. Buyer must verify the information and bears all risk for any inaccuracies. Marcus & Millichap is a service mark of Marcus & Millichap Real Estate Investment Services, Inc. © 2024 Marcus & Millichap. All rights reserved. (Activity ID: ZAF0050526)



Tel: (225) 376-6800 Steve.Greer@MarcusMillichap.com License #: 206118

Tel: (817) 932-6172 Duke.Dennis@MarcusMillichap.com

