

NON-ENDORSEMENT & DISCLAIMER NOTICE

CONFIDENTIALITY & DISCLAIMER

The information contained in the following Marketing Brochure is proprietary and strictly confidential. It is intended to be reviewed only by the party receiving it from Marcus & Millichap and should not be made available to any other person or entity without the written consent of Marcus & Millichap. This Marketing Brochure has been prepared to provide summary, unverified information to prospective purchasers, and to establish only a preliminary level of interest in the subject property. The information contained herein is not a substitute for a thorough due diligence investigation. Marcus & Millichap has not made any investigation, and makes no warranty or representation, with respect to the income or expenses for the subject property, the future projected financial performance of the property, the size and square footage of the property and improvements, the presence or absence of contaminating substances, PCB's or asbestos, the compliance with State and Federal regulations, the physical condition of the improvements thereon, or the financial condition or business prospects of any tenant, or any tenant's plans or intentions to continue its occupancy of the subject property. The information contained in this Marketing Brochure has been obtained from sources we believe to be reliable; however, Marcus & Millichap has not verified, and will not verify, any of the information contained herein, nor has Marcus & Millichap conducted any investigation regarding these matters and makes no warranty or representation whatsoever regarding the accuracy or completeness of the information provided. All potential buyers must take appropriate measures to verify all of the information set forth herein. Marcus & Millichap is a service mark of Marcus & Millichap Real Estate Investment Services, Inc.

© 2023 Marcus & Millichap. All rights reserved.

NON-ENDORSEMENT NOTICE

Marcus & Millichap is not affiliated with, sponsored by, or endorsed by any commercial tenant or lessee identified in this marketing package. The presence of any corporation's logo or name is not intended to indicate or imply affiliation with, or sponsorship or endorsement by, said corporation of Marcus & Millichap, its affiliates or subsidiaries, or any agent, product, service, or commercial listing of Marcus & Millichap, and is solely included for the purpose of providing tenant lessee information about this listing to prospective customers. Activity ID: ZAE0060802

SPECIAL COVID-19 NOTICE

All potential buyers are strongly advised to take advantage of their opportunities and obligations to conduct thorough due diligence and seek expert opinions as they may deem necessary, especially given the unpredictable changes resulting from the continuing COVID-19 pandemic. Marcus & Millichap has not been retained to perform, and cannot conduct, due diligence on behalf of any prospective purchaser. Marcus & Millichap's principal expertise is in marketing investment properties and acting as intermediaries between buyers and sellers. Marcus & Millichap and its investment professionals cannot and will not act as lawyers, accountants, contractors, or engineers. All potential buyers are admonished and advised to engage other professionals on legal issues, tax, regulatory, financial, and accounting matters, and for questions involving the property's physical condition or financial outlook. Projections and pro forma financial statements are not guarantees and, given the potential volatility created by COVID-19, all potential buyers should be comfortable with and rely solely on their own projections, analyses, and decision-making.

The Texas Real Estate Commission (TREC) regulates real estate brokers and sales agents, real estate inspectors, home warranty companies, easement and right-of-way agents and timeshare interest providers. You can find more information and check the status of a license holder at www.trec.texas.gov. You can send a complaint against a license holder to TREC, a complaint form is available on the TREC website. TREC administers two recovery funds which may be used to satisfy a civil court judgment against a broker, sales agent, real estate inspector, or easement or right-of-way agent, if certain requirements are met. If you have questions or issues about the activities of a license holder, the complaint process or the recovery funds, please visit the website or contact TREC at:

Texas Real Estate Commission P.O. Box 12188 Austin, Texas 78711-2188 (512) 936-3000

ALL PROPERTY SHOWINGS ARE BY APPOINTMENT ONLY.
PLEASE CONSULT YOUR MARCUS & MILLICHAP AGENT FOR MORE DETAILS.



OFFICES THROUGHOUT THE U.S. AND CANADA www.marcusmillichap.com

FORT WORTH ALLIANCE - IOS 13053 GATEWAY ALLIANCE DRIVE FORT WORTH, TX 76244

PRESENTED BY

ASHTON BENNETT

Associate
Office & Industrial Division
Dallas Office
Office (972) 755-5164
Ashton.Bennett@MarcusMillichap.com
License: TX 765757

DAVIS CAGLE

Partner
Office & Industrial Division
Dallas Office
Office (972) 755-5230
Davis.Cagle@MarcusMillichap.com
License: TX 722097

ADAM ABUSHAGUR

Senior Managing Director Investments
Office & Industrial Division
Dallas Office
Office (972) 755-5223
Adam.Abushagur@MarcusMillichap.com
License: TX 661916







TABLE OF CONTENTS

INVESTMENT OVERVIEW


SECTION 1

Offering Summary • Property Details • Offering Highlights • Rent Roll • Regional Map • Aerial Map • Property Photos • Acquisition Financing

MARKET OVERVIEW
SECTION 2
Market Analysis • Demographic Analysis

Marcus & Millichap





SECTION 1

INVESTMENT OVERVIEW

Marcus & Millichap



- Totaling 27,910 Square Feet of Warehouse and Office Space with an Estimated Nine Acres of Dedicated IOS
 - Short-Term Leaseback Allows for Users and Investors to Take Advantage
 - Emerging IOS Market Valued at \$200 Billion with 30% Rent Growth in Recent Years
- Northeast Tarrant/Alliance is One of Dallas-Fort Worth's Primary Industrial Nodes and Most Active Submarkets
 - Close Proximity to Major Highways and Airports

Marcus & Millichap is pleased to present the opportunity to acquire the property located at 13053 Gateway Alliance Drive in Fort Worth, Texas. The subject property consists of approximately 27,910 square feet of flex space and is situated on 19.56 acres of land. The five-building asset features a combined 13,074 square feet of warehouse space, 14,836 square feet of office space, and 13 grade-level doors. With an estimated 9 acres of usable land for industrial outdoor storage (IOS), the property has a building coverage ratio of just 7.5 percent. IOS is an emerging market with an estimated value of \$200 billion across the nation. According to a report by Marcus & Millichap, IOS properties outperformed the overall industrial market thanks to its limited supply that is restricted by municipal policies. During the recent industrial boom, the vacancy rate for IOS properties declined below 3.0 percent in 2022 as market rents increased by 30 percent from the end of 2019 (Bisnow).

The subject property is primely situated in the Northeast Tarrant/Alliance submarket. As one of Dallas-Fort Worth's primary industrial nodes, the submarket contains a massive 84.2 million square feet of industrial space. The submarket is home to Perot Field Fort Worth Alliance Airport, the nation's first airport designated for industrial use that serves as a main hub for air cargo carriers such as FedEx and Amazon. Alliance Airport is part of the largest business park in North Texas, Alliance Texas, a 27,000-acre master-planned mix-use community developed by Hillwood, a subsidiary of the Perot Company.

The Dallas-Fort Worth metroplex is the fourth-most populous metro in the nation, with an aggregate of more than 7.7 million residents. It is composed of 13 counties stretching nearly 10,000 square miles. The city of Dallas houses 1.3 million people, followed by Fort Worth with 919 thousand residents. Strong job growth continually draws new residents to the region. To accommodate the additional traffic, the region's transportation network is evolving. Traffic flow is improved as freeways are expanded and miles are being added to tollways and turnpikes. The growth of the transportation network is vital to supporting commuters to the metro's numerous corporations and growing industries. Dallas/Fort Worth's population growth in recent years ranks among the highest in the U.S. for a major metro. The Metroplex is home to 24 Fortune 500 companies and many regional headquarters, drawing workers and residents. The area's extensive network of rail and highways, along with the International Inland Port of Dallas, ensure its status as a distribution hub.

FORT WORTH ALLIANCE - IOS

TOKI WOKIII	ALLIANCE 103
Number of Buildings	s 5
Total Square Feet	27,910
Warehouse Square	Feet 13,074
Office Square Feet	14,836
Office Ratio	53%
Year Built	1999-2018
Lot Size	19.56 Acres
Type of Ownership	Fee Simple
Parking Spaces	82
Parking Surface C	Concrete/Crushed Gravel
Building Class	B - C
Tenancy	Multi-Tenant
Grade Level Doors	13
Construction	Metal - Wood Frame
Zoning	Light Industrial
Roof Type	Metal
Market	Dallas Fort Worth
Submarket	NE Tarrant/Alliance

FRONT OFFICE

Number of Suites	1		
Number of Buildings	1		
Total Square Feet	4,800		
Year Built	1999		
Parking Spaces	26		
Parking Surface	Concrete		
Building Class	В		
Construction We	ood Frame - Stucco		
Power 400 AMPS, 120/240V, Single Phase			
Type of Lighting	Fluorescent		
Roof Type	Metal		
Age/Condition of Roofs	2023		
HVAC Units	4 Standard 2 Mini		
Age/Condition of HVAC	2013-2022		

SHOP SPACE

Number of Buildings	3
Total Square Feet	5,010
Year Built	Est. 1999-2018
Clear Height	16'-24'
Parking Surface	Crushed Gravel
Building Class	С
Grade Level Doors	7
Construction	Metal
Power	400 AMPS, 240V
Type of Lighting	Fluorescent
Roof Type	Metal

FLEX BUILDING

Number of Suites	2
Number of Buildings	1
Total Square Feet	18,100
Warehouse Square Feet	8,064
Office Square Feet	10,036
Office Ratio	55%
Year Built	1999
Clear Height	18'-24'
Parking Spaces	56
Parking Surface	Concrete
Building Class	С
Tenancy	Multi
Grade Level Doors	6
Construction	Metal
Power	120/208V, 3-Phase
Type of Lighting	Fluorescent
Roof Type	Metal
Age/Condition of Roofs	2022
HVAC Units	8
Age/Condition of HVAC	2013-2018



FORT WORTH ALLIANCE - IOS

13053 GATEWAY ALLIANCE DRIVE, FORT WORTH, TX 76244

OFFERING PRICE

CAP RATE

PRO FORMA CAP RATE

\$8,000,000

6.41%

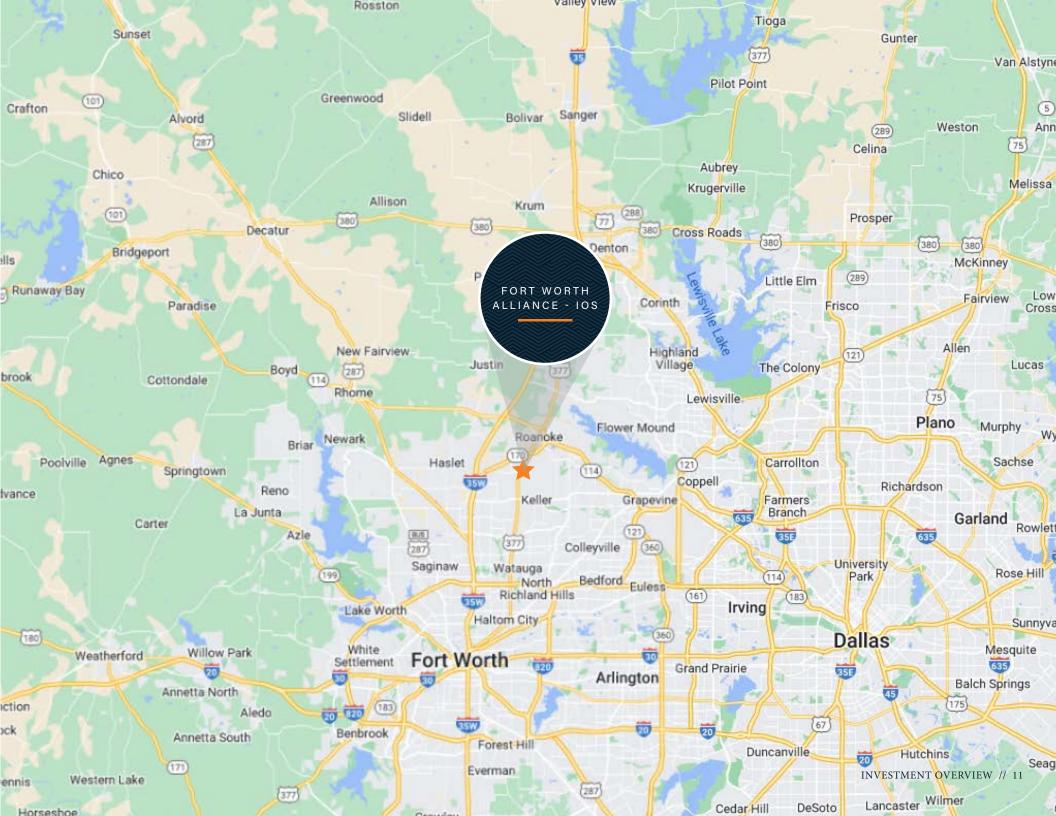
8.08%

Offering Price	\$8,000,000
Cap Rate	6.41%
Pro Forma Cap Rate	8.08%
Total Square Feet	27,910
Estimated Gross Acreage	19.56
Estimated Net Acreage	14.04
Price/SF (Gross Acreage)	\$9.39
Price/SF (Net Acreage)	\$13.12
Tenancy	Multi-Tenant
Occupancy	98.59%

This information has been secured from sources we believe to be reliable, but we make no representations or warranties, express or implied, as to the accuracy of the information. References to square footage or age are approximate. Buyer must verify the information and bears all risk for any inaccuracies. Marcus & Millichap is a service mark of Marcus & Millichap Real Estate Investment Services, Inc. © 2024 Marcus & Millichap. All rights reserved. (Activity ID: ZAE0060802)

Tenant Name	Suite	Square Feet	% Bldg Share	IOS Acreage	% IOS Acreage Share	% Total Site Share	Lease Comm.	e Dates Exp.	Rent	Total Rent Per Month	Total Rent Per Year	Pro Forma Total Rent Per Year	Rent Increase	Lease Type
Vacant	А	5,858	21.0%	0.00	0.0%	1.4%	TBD	TBD	-	-	-	\$52,722	-	-
North Texas Contracting	В	22,052	79.0%	9.00	100%	98.6%	COE	3/31/25	\$5,222 Per Acre Per Mo.	\$47,000	\$564,000	\$594,000	5.32%	Modified Gross
Total		27,910								\$47,000	\$564,000	\$646,722		






















CAPABILITIES-

MMCC—our fully integrated, dedicated financing arm—is committed to providing superior capital market expertise, precisely managed execution, and unparalleled access to capital sources, providing the most competitive rates and terms.

We leverage out prominent capital market relationships with commercial banks, life insurance companies, CMBS, private and public debt/equity funds, Fannie Mae, Freddie Mac, and HUD to provide our clients with the greatest range of financing options.

Our dedicated, knowledgeable experts understand the challenges of financing and work tirelessly to resolve all potential issues for the benefit of our clients.



Closed 2,143 debt and equity financings in 2022



National platform operating within the firm's brokerage offices



\$12.8 billion total national volume in 2022



Access to more capital sources than any other firm in the industry


WHY MMCC?

Optimum financing solutions to enhance value

Enhanced control through MMCC's ability to qualify investor finance contingencies

Enhanced control through quickly identifying potential debt/equity sources, processing, and closing buyer's finance alternatives

Enhanced control through MMCC's ability to monitor investor/due diligence and underwriting to ensure timely, predictable closings



SECTION 2

MARKET OVERVIEW

Marcus & Millichap





DALLAS-FORT WORTH TEXAS

The Dallas-Fort Worth Metroplex is the fourth-most populous metro in the nation, with an aggregate of 7.9 million residents. It is composed of 13 counties, stretching nearly 10,000 square miles. The core cities of Dallas and Fort Worth house approximately 1.4 million and 990,000 residents, respectively. Strong corporate relocations and the resulting job gains continue to draw new residents to the region, which has added more than 315,000 more people since the onset of the COVID-19 health crisis. In keeping with historical trends, Collin and Denton counties have received the majority of growth. To accommodate the additional roadway traffic, the region's transportation network is continually evolving. The expansion of the transportation network is vital to supporting the substantial developments in housing, retail and industrial, allowing commuters to access the metro's numerous corporations and expanding array of industries.



LARGE CORPORATE BASE



SUBSTANTIAL POPULATION GAINS



MAJOR DISTRIBUTION CENTER



ECONOMY

The Metroplex's central location, temperate climate, no state income tax and a right-to-work labor policy attract employers. Dallas-Fort Worth is one of the nation's largest employment markets, with nearly 4.2 million jobs at the onset of 2023. The local labor force has doubled since 1990. The region is home to numerous Fortune 500 companies in a variety of sectors, including American Airlines Group, Southwest Airlines, Fluor, AT&T, Tenet Healthcare, Kimberly-Clark and D.R. Horton. The area is forecast to add the second-highest number of new positions in 2023, behind only New York. Economic expansion will be further fueled by a rise in financial services and high-tech companies.



7%MANUFACTURING



18%
PROFESSIONAL AND
BUSINESS SERVICES



11%
GOVERNMENT



10%
LEISURE AND HOSPITALITY



9% FINANCIAL ACTIVITIES



22%TRADE, TRANSPORTATION, AND UTILITIES



5% CONSTRUCTION



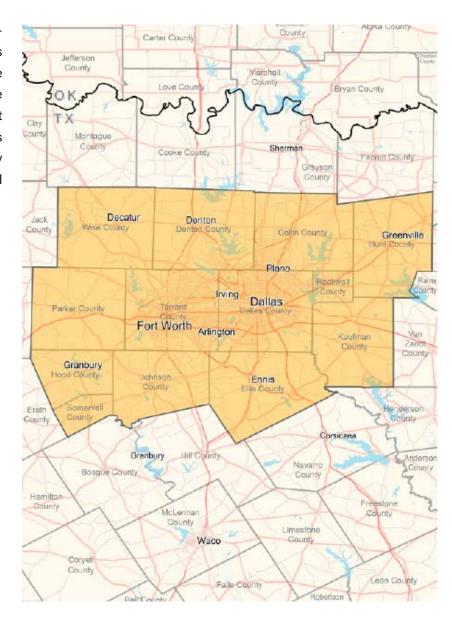
12% EDUCATION AND HEALTH SERVICES



2%
INFORMATION



3% OTHER SERVICES



TRANSPORTATION

The area is connected to the rest of the nation by way of Interstates 20, 30, 35, 45, 345, 635 and 820, along with other major thoroughfares. Dallas Area Rapid Transit covers Dallas and 12 surrounding cities, consisting of buses and a light rail system. Trinity Railway Express and Amtrak provide passenger rail service. Freight-serving lines in the region include Union Pacific, BNSF and Kansas City Southern. BNSF is headquartered in Fort Worth. Via rail to Houston Port, and Highways 20 and 45, the International Inland Port of Dallas connects the region to global markets and trade. Two airports that service passengers are Dallas/Fort Worth International and Dallas Love Field, while Fort Worth Alliance is the center of a major cargo alliance. There are also 13 smaller airports in the area. The Alliance Global Logistics Hub is one of two intermodal facilities in Texas that connects road, rail and air.

INTERSTATES

ACROSS THE
METRO

DALLAS HAS

2

MAJOR AIRLINES
BASED LOCALLY

All Hallen and Market and Market

LESS THAN

4

HOURS OF FLIGHT
TIME TO EAST OR
WEST COASTS

QUALITY OF LIFE

All Hallen and Market and Market

The Metroplex provides residents with an unparalleled lifestyle at a reasonable cost. The region continually ranks high for its affordability, when compared with other large metros. A temperate climate provides ample opportunities for outdoor enthusiasts to enjoy. The region has many golf courses and activities at the metro's several reservoirs. Dallas-Fort Worth hosts professional teams in baseball, football, hockey and basketball. Numerous educational institutions contribute to a continued supply of educated workers. The University of Texas at Dallas, University of North Texas, Texas Woman's University, Den-ton, Southern Methodist University, Texas Christian University, and the University of Texas at Arlington are among the numerous higher education institutions in the region. Metroplex residents are proximate to nationally-recognized health centers, including Parkland Memorial Hospital, Baylor University Medical Center and Texas Health Harris Methodist Hospital Fort Worth. Four medical schools also contribute to Dallas-Fort Worth's excellent health care network.



DEMOGRAPHICS

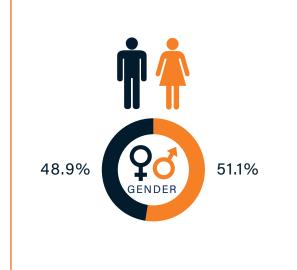
Roughly 679,400 new people are expected through 2027, fueled by robust job growth, natural increases and north-to-south migration. The Metroplex is projected to add 266,800 households during the same period, generating the need for additional housing options. A younger population resides in the Metroplex, indicated by a median age that is below that of the U.S. measure. An educated populace translates to a skilled labor pool and higher incomes. Almost 34 percent of residents ages 25 and older have at least a bachelor's degree, exceeding the U.S. average. The median income is \$6,800 above the national level. Given the market's younger median age, approximately 60 percent of residents owned their homes in 2020 — providing a vibrant rental market.

7.9 M GROWTH 2022-2027* HOUSEHOLDS
2.9 M
GROWTH 2022-2027*
9.2%

35.4 U.S. MEDIAN 38.6 MEDIAN HOUSEHOLD INCOME \$73,200











DEMOGRAPHICS-

POPULATION	1 Mile	3 Miles	5 Miles
2027 Projection			
Total Population	9,983	68,319	188,525
2022 Estimate			
Total Population	8,310	60,038	164,929
2010 Census			
Total Population	5,182	43,279	120,091
2000 Census			
Total Population	1,019	12,265	44,537
Daytime Population			
2022 Estimate	9,551	62,146	159,628
HOUSEHOLDS	1 Mile	3 Miles	5 Miles
2027 Projection			
Total Households	3,143	24,185	65,726
2022 Estimate			
Total Households	2,607	21,013	57,121
Average (Mean) Household Size	3.1	2.9	2.9
2010 Census			
Total Households	1,584	14,768	40,369
2000 Census			

HOUSEHOLDS BY INCOME	1 Mile	3 Miles	5 Miles	
2022 Estimate				
\$200,000 or More	22.2%	14.7%	17.8%	
\$150,000-\$199,999	12.9%	12.0%	15.2%	
\$100,000-\$149,999	23.9%	24.7%	24.9%	
\$75,000-\$99,999	17.1%	17.4%	14.8%	
\$50,000-\$74,999	12.3%	14.0%	12.4%	
\$35,000-\$49,999	5.8%	7.2%	6.5%	
\$25,000-\$34,999	3.1%			
\$15,000-\$24,999	1.4%	2.5%	2.2%	
Under \$15,000	1.3%	2.6%	2.2%	
Average Household Income	\$174,909	\$144,263	\$157,497	
Median Household Income	\$116,200	\$102,181	\$114,111	
Per Capita Income	\$54,889	\$50,527	\$54,570	
POPULATION PROFILE	1 Mile	3 Miles	5 Miles	
Population By Age				
2022 Estimate Total Population	8,310	60,038	164,929	
Under 20	37.0%	34.3%	32.9%	
20 to 34 Years	17.4%	17.4%	16.4%	
35 to 39 Years	8.4%	8.6%	7.8%	
40 to 49 Years	15.1%	15.6%	15.7%	
50 to 64 Years	14.8%	15.3%	17.5%	
Age 65+	7.1%	8.8%	9.8%	
Median Age	32.1	33.9	35.5	
Population 25+ by Education Level				
2022 Estimate Population Age 25+	4,785	36,354	102,093	
Elementary (0-8)	2.3%	1.9%	1.5%	
Some High School (9-11)	1.9%	2.7%	2.3%	
High School Graduate (12)	14.7%	17.6%	16.2%	
Some College (13-15)	23.6%	22.8%	21.4%	
Associate Degree Only	8.8%	7.9%	7.4%	
Bachelor's Degree Only	34.2%	33.2%	35.1%	
Graduate Degree	14.6%	14.0%	16.1%	
Travel Time to Work				
Average Travel Time to Work in Minutes	33.0	32.0	32.0	



This information has been secured from sources we believe to be reliable, but we make no representations or warranties, express or implied, as to the accuracy of the information. References to square footage or age are approximate. Buyer must verify the information and bears all risk for any inaccuracies. Marcus & Millichap is a service mark of Marcus & Millichap Real Estate Investment Services, Inc. © 2024 Marcus & Millichap. All rights reserved. (Activity ID: ZAE0060802)



INFORMATION ABOUT BROKERAGE SERVICES

Texas law requires all real estate license holders to give the following information about brokerage services to prospective buyers, tenants, sellers and landlords.

11-2-2015

ΓYPES OF REAL ESTATE LICENSE HOLDERS:

- A BROKER is responsible for all brokerage activities, including acts performed by sales agents sponsored by the broker.
- A SALES AGENT must be sponsored by a broker and works with clients on behalf of the broker.

A BROKER'S MINIMUM DUTIES REQUIRED BY LAW (A client is the person or party that the broker represents):

- Put the interests of the client above all others, including the broker's own interests;
- Inform the client of any material information about the property or transaction received by the broker;
- Answer the client's questions and present any offer to or counter-offer from the client; and
- Treat all parties to a real estate transaction honestly and fairly.

A LICENSE HOLDER CAN REPRESENT A PARTY IN A REAL ESTATE TRANSACTION:

AS AGENT FOR OWNER (SELLER/LANDLORD): The broker becomes the property owner's agent through an agreement with the owner, usually in a written listing to sell or property management agreement. An owner's agent must perform the broker's minimum duties above and must inform the owner of any material information about the property or transaction known by the agent, including information disclosed to the agent or subagent by the buyer or buyer's agent.

AS AGENT FOR BUYER/TENANT: The broker becomes the buyer/tenant's agent by agreeing to represent the buyer, usually through a written representation agreement. A buyer's agent must perform the broker's minimum duties above and must inform the buyer of any material information about the property or transaction known by the agent, including information disclosed to the agent by the seller or seller's agent.

AS AGENT FOR BOTH - INTERMEDIARY: To act as an intermediary between the parties the broker must first obtain the written agreement of each party to the transaction. The written agreement must state who will pay the broker and, in conspicuous bold or underlined print, set forth the broker's obligations as an intermediary. A broker who acts as an intermediary:

- Must treat all parties to the transaction impartially and fairly;
- May, with the parties' written consent, appoint a different license holder associated with the broker to each party (owner and buyer) to communicate with, provide opinions and advice to, and carry out the instructions of each party to the transaction.
- Must not, unless specifically authorized in writing to do so by the party, disclose:
- that the owner will accept a price less than the written asking price;
- that the buyer/tenant will pay a price greater than the price submitted in a written offer; and
- any confidential information or any other information that a party specifically instructs the broker in writing not to disclose, unless required to do so by law.

AS SUBAGENT: A license holder acts as a subagent when aiding a buyer in a transaction without an agreement to represent the buyer. A subagent can assist the buyer but does not represent the buyer and must place the interests of the owner first.

TO AVOID DISPUTES, ALL AGREEMENTS BETWEEN YOU AND A BROKER SHOULD BE IN WRITING AND CLEARLY ESTABLISH:

- The broker's duties and responsibilities to you, and your obligations under the representation agreement.
- Who will pay the broker for services provided to you, when payment will be made and how the payment will be calculated.

LICENSE HOLDER CONTACT INFORMATION: This notice is being provided for information purposes. It does not create an obligation for you to use the broker's services. Please acknowledge receipt of this notice below and retain a copy for your records.

MARCUS & MILLICHAP	9002994	TIM.SPECK@MARCUSMILLICHAP.COM	972-755-5200
Licensed Broker /Broker Firm Name or Primary Assumed Business Name	License No.	Email	Phone
TIM A. SPECK	432723	TIM.SPECK@MARCUSMILLICHAP.COM	972-755-5200
Designated Broker of Firm	License No.	Email	Phone
TIM A. SPECK	432723	TIM.SPECK@MARCUSMILLICHAP.COM	972-755-5200
Licensed Supervisor of Sales Agent/Associate	License No.	Email	Phone
ADAM ABUSHAGUR	661916	ADAM.ABUSHAGUR@MARCUSMILLICHAP.COM	972-755-5223
Sales Agent/Associate's Name	License No.	Email	Phone

Information available at www.trec.texas.gov

