Marcus Millichap

MATTRESSES

FURNITURE

ACCESSORIES

336 WEST INTERSTATE 30

GARLAND, TX 75043

NON-ENDORSEMENT & DISCLAIMER NOTICE

CONFIDENTIALITY & DISCLAIMER

The information contained in the following Marketing Brochure is proprietary and strictly confidential. It is intended to be reviewed only by the party receiving it from Marcus & Millichap and should not be made available to any other person or entity without the written consent of Marcus & Millichap. This Marketing Brochure has been prepared to provide summary, unverified information to prospective purchasers, and to establish only a preliminary level of interest in the subject property. The information contained herein is not a substitute for a thorough due diligence investigation. Marcus & Millichap has not made any investigation, and makes no warranty or representation, with respect to the income or expenses for the subject property, the future projected financial performance of the property, the size and square footage of the property and improvements, the presence or absence of contaminating substances, PCB's or asbestos, the compliance with State and Federal regulations, the physical condition of the improvements thereon, or the financial condition or business prospects of any tenant, or any tenant's plans or intentions to continue its occupancy of the subject property. The information contained in this Marketing Brochure has been obtained from sources we believe to be reliable; however, Marcus & Millichap has not verified, and will not verify, any of the information contained herein, nor has Marcus & Millichap conducted any investigation regarding these matters and makes no warranty or representation whatsoever regarding the accuracy or completeness of the information provided. All potential buyers must take appropriate measures to verify all of the information set forth herein. Marcus & Millichap is a service mark of Marcus & Millichap Real Estate Investment Services, Inc.

© 2024 Marcus & Millichap. All rights reserved.

NON-ENDORSEMENT NOTICE

Marcus & Millichap is not affiliated with, sponsored by, or endorsed by any commercial tenant or lessee identified in this marketing package. The presence of any corporation's logo or name is not intended to indicate or imply affiliation with, or sponsorship or endorsement by, said corporation of Marcus & Millichap, its affiliates or subsidiaries, or any agent, product, service, or commercial listing of Marcus & Millichap, and is solely included for the purpose of providing tenant lessee information about this listing to prospective customers. Activity ID: ZAD0060058

SPECIAL COVID-19 NOTICE

All potential buyers are strongly advised to take advantage of their opportunities and obligations to conduct thorough due diligence and seek expert opinions as they may deem necessary, especially given the unpredictable changes resulting from the continuing COVID-19 pandemic. Marcus & Millichap has not been retained to perform, and cannot conduct, due diligence on behalf of any prospective purchaser. Marcus & Millichap's principal expertise is in marketing investment properties and acting as intermediaries between buyers and sellers. Marcus & Millichap and its investment professionals cannot and will not act as lawyers, accountants, contractors, or engineers. All potential buyers are admonished and advised to engage other professionals on legal issues, tax, regulatory, financial, and accounting matters, and for questions involving the property's physical condition or financial outlook. Projections and pro forma financial statements are not guarantees and, given the potential volatility created by COVID-19, all potential buyers should be comfortable with and rely solely on their own projections, analyses, and decision-making.

The Texas Real Estate Commission (TREC) regulates real estate brokers and sales agents, real estate inspectors, home warranty companies, easement and right-of-way agents and timeshare interest providers. You can find more information and check the status of a license holder at www.trec.texas.gov. You can send a complaint against a license holder to TREC, a complaint form is available on the TREC website. TREC administers two recovery funds which may be used to satisfy a civil court judgment against a broker, sales agent, real estate inspector, or easement or right-of-way agent, if certain requirements are met. If you have questions or issues about the activities of a license holder, the complaint process or the recovery funds, please visit the website or contact TREC at:

Texas Real Estate Commission P.O. Box 12188 Austin, Texas 78711-2188 (512) 936-3000

ALL PROPERTY SHOWINGS ARE BY APPOINTMENT ONLY. PLEASE CONSULT YOUR MARCUS & MILLICHAP AGENT FOR MORE DETAILS.

Marcus & Millichap

TAG INDUSTRIAL GROUP

OFFICES THROUGHOUT THE U.S. AND CANADA www.marcusmillichap.com

336 WEST INTERSTATE 30 GARLAND, TX 75043

PRESENTED BY

RICARDO CAMARENA

Associate Office & Industrial Division Dallas Office Office (972) 755-5278 Ricardo.Camarena@MarcusMillichap.com License: TX 762996

TYLER SHARP

Vice President of Investments Office & Industrial Division Chicago Office Office (312) 327-5446 Tyler.Sharp@MarcusMillichap.com License: IL 475.177869

TYLER RANFT

Senior Associate Office & Industrial Division Austin Office Office (512) 338-7883 Tyler.Ranft@MarcusMillichap.com License: TX 732964

ADAM ABUSHAGUR

Senior Managing Director Investments Office & Industrial Division Dallas Office Office (972) 755-5223 Adam.Abushagur@MarcusMillichap.com License TX 661916

DEBT CONTACT

DUKE DENNIS

Associate Director 300 Throckmorton Street, Suite 1500 Fort Worth, TX 76102 Tel: 979.777.9910 Duke.Dennis@MarcusMillichap.com

Marcus & Millichap

TAG INDUSTRIAL GROUP



TABLE OF CONTENTS

01

INVESTMENT OVERVIEW SECTION 1

Offering Summary • Property Details • Offering Highlights • Regional Map • Aerial Map Property Photos • Acquisition Financing



02 MARKET OVERVIEW SECTION 2 Market Analysis • Demographic Analysis

Marcus & Millichap



SECTION 1

Dalt

INVESTMENT OVERVIEW

Marcus & Millichap



OFFERING SUMMARY -

- 6,298-Square-Foot Property on 0.63 Acres with High Visibility Frontage on West Interstate I-30
 - 100% HVAC Warehouse/Retail Flex Space Allowing for Diverse Uses
 - Immediate Owner-User/Lease-Up Opportunity
 - Recent Capital Expenditures Done to HVAC Units and TPO Roof
 - Located in High-Density Populated Area with Vacancy Down 5.2%

Marcus & Millichap is pleased to present the opportunity to acquire the property located at 336 West Interstate 30 in Garland, Texas. The subject property consists of approximately 6,298 square feet of warehouse space and is situated on 0.63 acres of land. The single-tenant asset features 15 parking spaces, a clear height of 14', one grade-level door, masonry construction, and three-phase power. With 800 square feet of flex space and a fully air-conditioned and heated warehouse, the property can accommodate a variety of uses. Recent capital expenditures were committed to the two HVAC units and the TPO roof installed in 2015. For sale as vacant, the property can be acquired for owner use or as a lease-up opportunity. The property has high visibility along the service road to Interstate 30 which flows directly into Downtown Dallas. Located in a highly densely populated area, the property is well positioned in the East Dallas/Mesquite industrial submarket.

Containing 30.6 million square feet, East Dallas/Mesquite maintains a sizable amount of industrial space. While the vacancy rate is at a relatively high level at 7.3 percent during the fourth quarter of 2023, availability is tighter than the overall Dallas-Fort Worth market which is sitting on an 8.0 percent vacancy rate. More importantly, unlike the national trend, vacancies in East Dallas/Mesquite have fallen by a noticeable 5.2 percentage points in the second half of 2023, thanks to a record 1.9 million square feet of net absorption in Q3. Despite the jump in demand, market rent growth has followed the national trend, slowing to 8.3 percent annually in Q4. However, rents continued to rise faster than the Consumer Price Index, averaging about \$9.0 per square feet in 2023. This time. Strong demand has attracted a record amount of new supply to East Dallas/Mesquite with deliveries estimated at 2.5 million square feet in 2023. During Q4, another 3.2 million square feet of industrial space was under construction, representing 10.5 percent of inventory (CoStar).

The Dallas-Fort Worth metroplex is the fourth-most populous metro in the nation, with an aggregate of more than 7.7 million residents. It is composed of 13 counties stretching nearly 10,000 square miles. The city of Dallas houses 1.3 million people, followed by Fort Worth with 919 thousand residents. Strong job growth continually draws new residents to the region. To accommodate the additional traffic, the region's transportation network is evolving. Traffic flow is improved as freeways are expanded and miles are being added to tollways and turnpikes. The growth of the transportation network is vital to supporting commuters to the metro's numerous corporations and growing industries. Dallas/Fort Worth's population growth in recent years ranks among the highest in the U.S. for a major metro. The Metroplex is home to 24 Fortune 500 companies and many regional headquarters, drawing workers and residents. The area's extensive network of rail and highways, along with the International Inland Port of Dallas, ensure its status as a distribution hub.

PROPERTY DETAILS-

336 WEST INTERSTATE 30, GARLAND, TX 75043

Gindinitiz, in 75015	
Number of Suites	1
Number of Buildings	1
Total Square Feet	6,298
Warehouse Square Feet	5,498
Office Square Feet	800
Office Ratio	13%
Year Built	1980
Lot Size	0.63 Acres
Type of Ownership	Fee Simple
Clear Height	14'
Parking Spaces	15
Parking Surface	Asphalt
Building Class	С
Tenancy	Owner-User
Grade Level Doors	1
Construction	Masonry
Power	3 Phase
Type of Lighting	Fluorescent
Zoning	Light Commercial District
Roof Type	ТРО
Age/Condition of Roofs	2015
HVAC Units	2
Age/Condition of HVAC	Good
Market	Dallas Fort Worth
Submarket	Town East
Market Vacancy	6.30%

This information has been secured from sources we believe to be reliable, but we make no representations or warranties, express or implied, as to the accuracy of the information. References to square footage or age are approximate. Buyer must verify the information and bears all risk for any inaccuracies. Marcus & Millichap is a service mark of Marcus & Millichap Real Estate Investment Services, Inc. © 2024 Marcus & Millichap. All rights reserved. (Activity ID: ZAD0060058)



OFFERING HIGHLIGHTS

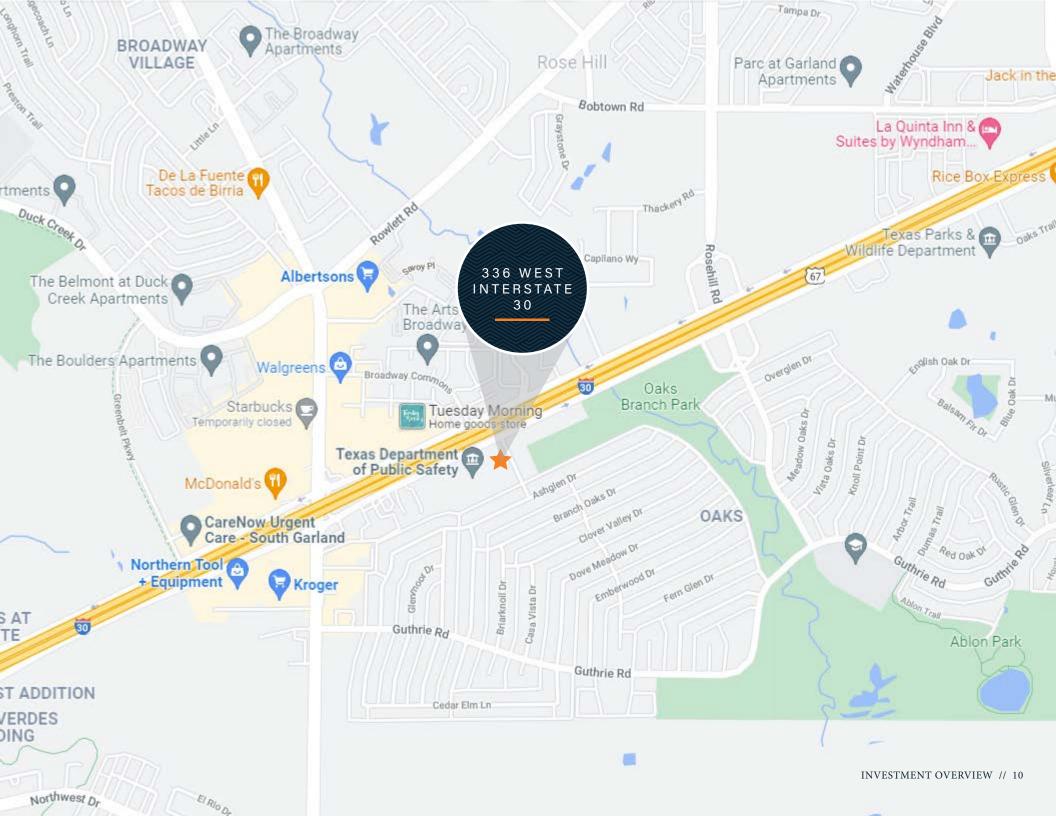


GARLAND, TX 75043

OFFERING PRICE **\$1,190,000**

Offering Price	\$1,190,000
Price/SF	\$188.95
Total Square Feet	6,298
Tenancy	Owner-User
Occupancy	0.00%

This information has been secured from sources we believe to be reliable, but we make no representations or warranties, express or implied, as to the accuracy of the information. References to square footage or age are approximate. Buyer must verify the information and bears all risk for any inaccuracies. Marcus & Millichap is a service mark of Marcus & Millichap Real Estate Investment Services, Inc. © 2024 Marcus & Millichap. All rights reserved. (Activity ID: ZAD0060058)











MMCC—our fully integrated, dedicated financing arm—is committed to providing superior capital market expertise, precisely managed execution, and unparalleled access to capital sources, providing the most competitive rates and terms.

We leverage out prominent capital market relationships with commercial banks, life insurance companies, CMBS, private and public debt/equity funds, Fannie Mae, Freddie Mac, and HUD to provide our clients with the greatest range of financing options.

Our dedicated, knowledgeable experts understand the challenges of financing and work tirelessly to resolve all potential issues for the benefit of our clients.



Closed 2,143 debt and equity financings in 2022



National platform operating within the firm's brokerage offices



\$12.8 billion total national volume in 2022



Access to more capital sources than any other firm in the industry

WHY MMCC?

Optimum financing solutions to enhance value

Enhanced control through MMCC's ability to qualify investor finance contingencies

Enhanced control through quickly identifying potential debt/equity sources, processing, and closing buyer's finance alternatives

Enhanced control through MMCC's ability to monitor investor/due diligence and underwriting to ensure timely, predictable closings

SECTION 2

Dal

MARKET OVERVIEW

Marcus & Millichap



DALLAS-FORT WORTH TEXAS

The Dallas-Fort Worth Metroplex is the fourth-most populous metro in the nation, with an aggregate of 7.9 million residents. It is composed of 13 counties, stretching nearly 10,000 square miles. The core cities of Dallas and Fort Worth house approximately 1.4 million and 990,000 residents, respectively. Strong corporate relocations and the resulting job gains continue to draw new residents to the region, which has added more than 315,000 more people since the onset of the COVID-19 health crisis. In keeping with historical trends, Collin and Denton counties have received the majority of growth. To accommodate the additional roadway traffic, the region's transportation network is continually evolving. The expansion of the transportation network is vital to supporting the substantial developments in housing, retail and industrial, allowing commuters to access the metro's numerous corporations and expanding array of industries.



LARGE CORPORATE BASE



SUBSTANTIAL POPULATION GAINS



MAJOR DISTRIBUTION CENTER



METROPLEX GROWTH -

ECONOMY

The Metroplex's central location, temperate climate, no state income tax and a rightto-work labor policy attract employers. Dallas-Fort Worth is one of the nation's largest employment markets, with nearly 4.2 million jobs at the onset of 2023. The local labor force has doubled since 1990. The region is home to numerous Fortune 500 companies in a variety of sec-tors, including American Airlines Group, Southwest Airlines, Fluor, AT&T, Tenet Healthcare, Kimberly-Clark and D.R. Horton. The area is forecast to add the second-highest number of new positions in 2023, behind only New York. Economic expansion will be further fueled by a rise in financial services and high-tech companies.





METROPLEX GROWTH

TRANSPORTATION

The area is connected to the rest of the nation by way of Interstates 20, 30, 35, 45, 345, 635 and 820, along with other major thoroughfares. Dallas Area Rapid Transit covers Dallas and 12 surrounding cities, consisting of buses and a light rail system. Trinity Railway Express and Amtrak provide passenger rail service. Freight-serving lines in the region include Union Pacific, BNSF and Kansas City Southern. BNSF is headquartered in Fort Worth. Via rail to Houston Port, and Highways 20 and 45, the International Inland Port of Dallas connects the region to global markets and trade. Two airports that service passengers are Dallas/Fort Worth International and Dallas Love Field, while Fort Worth Alliance is the center of a major cargo alliance. There are also 13 smaller airports in the area. The Alliance Global Logistics Hub is one of two intermodal facilities in Texas that con-nects road, rail and air.



QUALITY OF LIFE

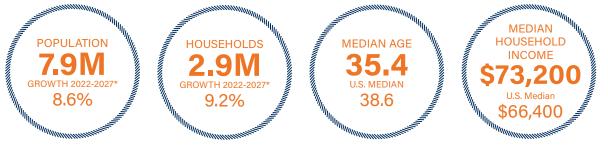
The Metroplex provides residents with an unparalleled lifestyle at a reasonable cost. The region continually ranks high for its affordability, when compared with other large metros. A temperate climate provides ample opportunities for outdoor enthusiasts to enjoy. The re-gion has many golf courses and activities at the metro's several reservoirs. Dallas-Fort Worth hosts professional teams in baseball, football, hockey and basketball. Numerous educational institutions contribute to a continued supply of educated workers. The University of Texas at Dallas, University of North Texas, Texas Woman's University, Den-ton, Southern Methodist University, Texas Christian University, and the University of Texas at Arlington are among the numerous higher education institutions in the region. Metroplex residents are proximate to nationally-recognized health centers, including Parkland Memo-rial Hospital, Baylor University Medical Center and Texas Health Harris Methodist Hospital Fort Worth. Four medical schools also contribute to Dallas-Fort Worth's excellent health care network.



METROPLEX GROWTH

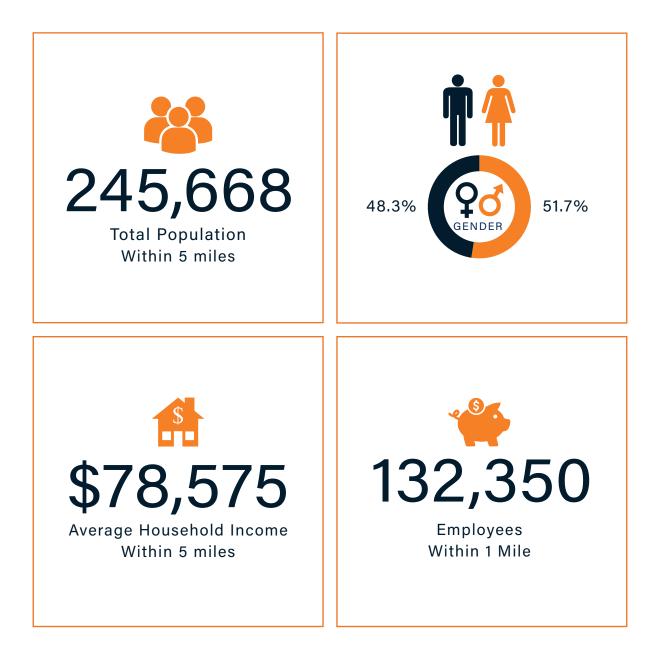
DEMOGRAPHICS

Roughly 679,400 new people are expected through 2027, fueled by robust job growth, natural increases and north-to-south migration. The Metroplex is projected to add 266,800 households during the same period, generating the need for additional housing options. A younger population resides in the Metroplex, indicated by a median age that is below that of the U.S. measure. An educated populace translates to a skilled labor pool and higher incomes. Almost 34 percent of residents ages 25 and older have at least a bachelor's degree, exceeding the U.S. average. The median income is \$6,800 above the national level. Given the market's younger median age, approximately 60 percent of residents owned their homes in 2020 — providing a vibrant rental market.





DEMOGRAPHICS



DEMOGRAPHICS

POPULATION	1 Mile	3 Miles	5 Miles
2027 Projection			
Total Population	10,923	90,098	252,353
2022 Estimate			
Total Population	10,668	87,628	245,668
2010 Census			
Total Population	9,901	81,263	228,981
2000 Census			
Total Population	8,747	73,578	217,169
Daytime Population			
2022 Estimate	8,259	76,050	208,432
HOUSEHOLDS	1 Mile	3 Miles	5 Miles
2027 Projection			
Total Households	4,278	33,626	87,579
2022 Estimate			
Total Households	4,146	32,580	84,914
Average (Mean) Household Size	2.6	2.7	2.9
2010 Census			
Total Households	3,833	30,209	78,898
2000 Census			
Total Households	3,350	27,446	76,747

2022 Estimate \$200,000 or More \$150,000-\$199,999 \$100,000-\$149,999 \$75,000-\$99,999 \$50,000-\$74,999 \$35,000-\$49,999	2.0% 4.6% 14.0% 13.8% 20.5% 16.4% 13.0% 7.0%	4.4% 6.3% 18.0% 15.7% 18.9% 13.8% 9.6%	3.8% 5.5% 14.8% 14.0% 19.4% 15.3% 10.9%
\$150,000-\$199,999 \$100,000-\$149,999 \$75,000-\$99,999 \$50,000-\$74,999 \$35,000-\$49,999	4.6% 14.0% 13.8% 20.5% 16.4% 13.0% 7.0%	6.3% 18.0% 15.7% 18.9% 13.8% 9.6%	5.5% 14.8% 14.0% 19.4% 15.3%
\$100,000-\$149,999 \$75,000-\$99,999 \$50,000-\$74,999 \$35,000-\$49,999	14.0% 13.8% 20.5% 16.4% 13.0% 7.0%	18.0% 15.7% 18.9% 13.8% 9.6%	14.8% 14.0% 19.4% 15.3%
\$75,000-\$99,999 \$50,000-\$74,999 \$35,000-\$49,999	13.8% 20.5% 16.4% 13.0% 7.0%	15.7% 18.9% 13.8% 9.6%	14.0% 19.4% 15.3%
\$50,000-\$74,999 \$35,000-\$49,999	20.5% 16.4% 13.0% 7.0%	18.9% 13.8% 9.6%	19.4% 15.3%
\$35,000-\$49,999	16.4% 13.0% 7.0%	13.8% 9.6%	15.3%
	13.0% 7.0%	9.6%	
	7.0%		10.9%
\$25,000-\$34,999	-		
\$15,000-\$24,999		6.4%	8.2%
Under \$15,000	8.8%	7.0%	8.2%
Average Household Income	\$70,364	\$85,670	\$78,575
Median Household Income	\$55,612	\$67,105	\$59,155
Per Capita Income	\$27,406	\$31,898	\$27,207
POPULATION PROFILE	1 Mile	3 Miles	5 Miles
Population By Age			
2022 Estimate Total Population	10,668	87,628	245,668
Under 20	27.3%	26.5%	29.1%
20 to 34 Years	23.8%	21.1%	21.8%
35 to 39 Years	6.5%	5.9%	6.3%
40 to 49 Years	12.4%	11.8%	12.2%
50 to 64 Years	17.9%	20.2%	17.9%
Age 65+	12.2%	14.6%	12.8%
Median Age	34.3	37.1	34.4
Population 25+ by Education Level			
2022 Estimate Population Age 25+	6,997	58,488	157,022
Elementary (0-8)	6.0%	6.2%	10.5%
Some High School (9-11)	6.3%	7.0%	10.4%
High School Graduate (12)	26.6%	24.9%	26.6%
Some College (13-15)	27.4%	27.2%	24.2%
Associate Degree Only	9.9%	8.5%	7.1%
Bachelor's Degree Only	16.7%	17.2%	14.0%
Graduate Degree	7.1%	9.1%	7.2%
Travel Time to Work			
Average Travel Time to Work in Minutes	32.0	33.0	33.0



This information has been secured from sources we believe to be reliable, but we make no representations or warranties, express or implied, as to the accuracy of the information. References to square footage or age are approximate. Buyer must verify the information and bears all risk for any inaccuracies. Marcus & Millichap is a service mark of Marcus & Millichap Real Estate Investment Services, Inc. © 2024 Marcus & Millichap. All rights reserved. (Activity ID: ZAD0060058)



INFORMATION ABOUT BROKERAGE SERVICES

11-2-2015 Texas law requires all real estate license holders to give the following information about brokerage services to prospective buyers, tenants, sellers and landlords.

 TYPES OF REAL ESTATE LICENSE HOLDERS: A BROKER is responsible for all brokerage activities, including acts performed A SALES AGENT must be sponsored by a broker and works with clients on be A BROKER'S MINIMUM DUTIES REQUIRED BY LAW (A client is the person or p Put the interests of the client above all others, including the broker's own intere Inform the client of any material information about the property or transaction Answer the client's questions and present any offer to or counter-offer from the Treat all parties to a real estate transaction honestly and fairly. 	half of the broker. arty that the broker represe ests; 1 received by the broker;		
A LICENSE HOLDER CAN REPRESENT A PARTY IN A REAL ESTATE TRANSAG	CTION:		
AS AGENT FOR OWNER (SELLER/LANDLORD): The broker becomes the propert perform the broker's minimum duties above and must inform the owner of any mater buyer's agent.			
AS AGENT FOR BUYER/TENANT: The broker becomes the buyer/tenant's agent by above and must inform the buyer of any material information about the property or t			perform the broker's minimum duties
 and, in conspicuous bold or underlined print, set forth the broker's obligations as an i Must treat all parties to the transaction impartially and fairly; May, with the parties' written consent, appoint a different license holder associaparty to the transaction. Must not, unless specifically authorized in writing to do so by the party, disclose that the owner will accept a price less than the written asking price; that the buyer/tenant will pay a price greater than the price submitted in a written any confidential information or any other information that a party specifically AS SUBAGENT: A license holder acts as a subagent when aiding a buyer in a transact the owner first. TO AVOID DISPUTES, ALL AGREEMENTS BETWEEN YOU AND A BROKER SF The broker's duties and responsibilities to you, and your obligations under the to who will pay the broker for services provided to you, when payment will be m LICENSE HOLDER CONTACT INFORMATION: This notice is being provided for i a copy for your records. 	ated with the broker to each ee: ten offer; and instructs the broker in writ tion without an agreement HOULD BE IN WRITING <i>A</i> representation agreement. ade and how the payment w	a party (owner and buyer) to communicate with, provide opinions and advice to, ing not to disclose, unless required to do so by law. To represent the buyer. A subagent can assist the buyer but does not represent the AND CLEARLY ESTABLISH: will be calculated.	buyer and must place the interests of
MARCUS & MILLICHAP	9002994	TIM.SPECK@MARCUSMILLICHAP.COM	972-755-5200
Licensed Broker /Broker Firm Name or Primary Assumed Business Name	License No.	Email	Phone
TIM A. SPECK	432723	TIM.SPECK@MARCUSMILLICHAP.COM	972-755-5200
Designated Broker of Firm	License No.	Email	Phone
TIM A. SPECK	432723	TIM.SPECK@MARCUSMILLICHAP.COM	972-755-5200
Licensed Supervisor of Sales Agent/Associate	License No.	Email	Phone
ADAM ABUSHAGUR	661916	ADAM.ABUSHAGUR@MARCUSMILLICHAP.COM	972-755-5223
Sales Agent/Associate's Name	License No.	Email	Phone

Sales Agent/Associate's Name

Buyer/Tenant/Seller/Landlord Initials

Date

336 WEST INTERSTATE 30 GARLAND, TX 75043

PRESENTED BY



RICARDO-CAMARENA Associate Office & Industrial Division Dallas Office Office (972) 755-5278 Ricardo.Camarena@marcusmillichap.com License: TX 762996

ACCESSORIES

TYLER RANFT

Senior Associate Office & Industrial Division Austin Office Office (512) 338-7883 Tyler.Ranft@MarcusMillichap.com License: TX 732964

ADAM ABUSHAGUR

Senior Managing Director Investments Office & Industrial Division Dallas Office Office (972) 755-5223 Adam.Abushagur@marcusmillichap.com License TX 661916

DEBT CONTACT

DUKE DENNIS

Associate Director 300 Throckmorton Street, Suite 1500 Fort Worth, TX 76102 Tel: 979.777.9910 Duke.Dennis@MarcusMillichap.com

Marcus Millichap