

NON-ENDORSEMENT & DISCLAIMER NOTICE

CONFIDENTIALITY & DISCLAIMER

The information contained in the following Marketing Brochure is proprietary and strictly confidential. It is intended to be reviewed only by the party receiving it from Marcus & Millichap and should not be made available to any other person or entity without the written consent of Marcus & Millichap. This Marketing Brochure has been prepared to provide summary, unverified information to prospective purchasers, and to establish only a preliminary level of interest in the subject property. The information contained herein is not a substitute for a thorough due diligence investigation. Marcus & Millichap has not made any investigation, and makes no warranty or representation, with respect to the income or expenses for the subject property, the future projected financial performance of the property, the size and square footage of the property and improvements, the presence or absence of contaminating substances, PCB's or asbestos, the compliance with State and Federal regulations, the physical condition of the improvements thereon, or the financial condition or business prospects of any tenant, or any tenant's plans or intentions to continue its occupancy of the subject property. The information contained in this Marketing Brochure has been obtained from sources we believe to be reliable; however, Marcus & Millichap has not verified, and will not verify, any of the information contained herein, nor has Marcus & Millichap conducted any investigation regarding these matters and makes no warranty or representation whatsoever regarding the accuracy or completeness of the information provided. All potential buyers must take appropriate measures to verify all of the information set forth herein.

Marcus & Millichap is a service mark of Marcus & Millichap Real Estate Investment Services, Inc.

© 2022 Marcus & Millichap. All rights reserved.

NON-ENDORSEMENT NOTICE

Marcus & Millichap is not affiliated with, sponsored by, or endorsed by any commercial tenant or lessee identified in this marketing package. The presence of any corporation's logo or name is not intended to indicate or imply affiliation with, or sponsorship or endorsement by, said corporation of Marcus & Millichap, its affiliates or subsidiaries, or any agent, product, service, or commercial listing of Marcus & Millichap, and is solely included for the purpose of providing tenant lessee information about this listing to prospective customers. Activity ID: ZAD0060455

SPECIAL COVID-19 NOTICE

All potential buyers are strongly advised to take advantage of their opportunities and obligations to conduct thorough due diligence and seek expert opinions as they may deem necessary, especially given the unpredictable changes resulting from the continuing COVID-19 pandemic. Marcus & Millichap has not been retained to perform, and cannot conduct, due diligence on behalf of any prospective purchaser. Marcus & Millichap's principal expertise is in marketing investment properties and acting as intermediaries between buyers and sellers. Marcus & Millichap and its investment professionals cannot and will not act as lawyers, accountants, contractors, or engineers. All potential buyers are admonished and advised to engage other professionals on legal issues, tax, regulatory, financial, and accounting matters, and for questions involving the property's physical condition or financial outlook. Projections and pro forma financial statements are not guarantees and, given the potential volatility created by COVID-19, all potential buyers should be comfortable with and rely solely on their own projections, analyses, and decision-making.

ALL PROPERTY SHOWINGS ARE BY APPOINTMENT ONLY.
PLEASE CONSULT YOUR MARCUS & MILLICHAP AGENT FOR MORE DETAILS.

Marcus & Millichap

OFFICES THROUGHOUT THE U.S. AND CANADA www.marcusmillichap.com

PALADIN CASEWORKS 1607 SOUTH MAIN STREET SOUTH BEND, IN 46613

PRESENTED BY

CLAYTON ISACSON

Associate
Office & Industrial Division
Chicago Office
Office (312) 327-5471
Clayton.lsacson@marcusmillichap.com
License: IL 475.199599

TYLER SHARP

Senior Associate
Office & Industrial Division
Chicago Office
Office (312) 327-5446
Tyler.Sharp@marcusmillichap.com
License: IL 475.177869

ADAM ABUSHAGUR

Senior Managing Director Investments National Office and Industrial Properties Group Dallas Office Office 972.755.5223 Adam.Abushagur@marcusmillichap.com License TX 661916

BROKER OF RECORD

DEBT CONTACT

JOSH CARUANA

Indiana Broker of Record 600 East 96th Street, Ste. 500 Indianapolis, IN 46240 Tel: (317) 218-5300 Josh.Caruana@MarcusMillichap.com License #: RB14034355

FRANK MONTALTO

First Vice President Capital Markets 333 West Wacker Drive, Suite 200 Chicago, IL 60606 Tel: (312) 327-5421 Frank.Montalto@MarcusMillichap.com






TABLE OF CONTENTS

INVESTMENT OVERVIEW
SECTION 1
Offering Summary • Property Details • Offering
Highlights • Rent Roll • Operating Statement
Regional Map • Aerial Map • Property Photos

MARKET OVERVIEW
SECTION 2
Market Analysis • Demographic Analysis

Acquisition Financing





SECTION 1

INVESTMENT OVERVIEW



- 25,250-Square-Foot Warehouse Situated on 0.76 Acres with 0.26-Acre Parking Lot
- Two-Year Sale-Leaseback with Paladin Caseworks, a Millworker of Custom Furniture
 - Short-Term Leaseback at Below-Market Rent Creates Value-Add Opportunity
 - Property Features: One Dock, One Drive-In, 18' Clear Height and Paint Booth
- Tough Barrier-to-Entry Market: 6.0% Overall Vacancy and 8.9% Annual Rent Growth (CoStar)

Marcus & Millichap is pleased to present the opportunity to acquire the property located at 1607 South Main Street in South Bend, Indiana, occupied by the current owner, Paladin Caseworks. The subject property consists of approximately 25,250 square feet of warehouse space and is situated on a total of 1.02 acres of land. The asset features a separate 0.26-acre parking lot, one dock-high door, one drive-in door, a clear height of 18', and a fully built-out paint booth. Upon sale of the property, Paladin Caseworks plans to execute a two-year leaseback at below-market rent, creating a value-add opportunity. For 15 years, Paladin Caseworks has manufactured custom millwork, specializing in school and library furniture.

The subject property is situated within Greater South Bend, a tough barrier-to-entry submarket containing roughly 20.4 million square feet of industrial space. Unlike the overall market, warehouse and distribution centers dominate the Greater South Bend submarket, making up 54 percent of inventory. Specialized space, mostly manufacturing facilities, and flex properties account for 41 percent and 5 percent, respectively. Thanks to back-to-back years of net absorption over 300,000 square feet, the vacancy rate has steadily fallen from an eight-year high of 9.1 percent in Q2 2019 to 6.0 percent towards the end of Q2 2022. Consistently high demand has also helped push market rent growth to the fastest pace on record at 8.9 percent year-over-year in Q2. With nothing currently under construction, there are no supply-side pressures on vacancy or rent for the foreseeable future. If Greater South Bend posts a third consecutive year of 300,000 square feet of absorption as forecast, the vacancy rate will drop to a record low near 4.0 percent (CoStar).

Located along the southernmost bend of the St. Joseph River, hence the name, South Bend is the fourth largest city in Indiana with a population of 103,453 residents. Established as a fur trading post, South Bend grew quickly, with the rise of the now defunct automobile maker, Studebaker Corporation. Today, South Bend's economy is anchored by the famed University of Notre Dame. With nearly 6,000 workers, Notre Dame is the single largest employer in South Bend. Both residents and businesses benefit from a low cost of living and business-friendly environment, which has spawned growth in the logistics and high-tech manufacturing industries (Marcus & Millichap).

PROPERTY DETAILS-

PALADIN CASEWORKS 1607 SOUTH MAIN STREET SOUTH BEND, IN 46613

Number of Suites	1
Number of Buildings	11
Total Square Feet	25,250
Warehouse Square Feet	20,250
Office Square Feet	5,000
Office Ratio	20%
Year Built	1986
Lot Size	0.76/0.26 Acres
Type of Ownership	Fee Simple
Clear Height	18'
Parking Spaces	40
Parking Surface	Asphalt
Building Class	C
Tenancy	Owner-User
Dock High Doors	1
Grade Level Doors	1
Sprinklers	Wet
Construction	Metal
Power	3p 440
Type of Lighting	LED
Zoning	Industrial
Roof Type	Metal
Age/Condition of Roofs	Good Condition
HVAC Units	1
Age/Condition of HVAC	Good Condition
Market	South Bend
Submarket	Greater South Bend
Market Vacancy	6.00%



This information has been secured from sources we believe to be reliable, but we make no representations or warranties, express or implied, as to the accuracy of the information. References to square footage or age are approximate. Buyer must verify the information and bears all risk for any inaccuracies. Marcus & Millichap is a service mark of Marcus & Millichap Real Estate Investment Services, Inc. © 2022 Marcus & Millichap. All rights reserved. (Activity ID: ZAD0060455)



PALADIN CASEWORKS

1607 SOUTH MAIN STREET SOUTH BEND, IN 46613

OFFERING PRICE

CAP RATE

PRO-FORMA CAP RATE

\$1,000,000

8.52%

8.69%

4 2) 0 0 0) 0 0 0	3 .6 2 7 8	0.00770
Offering Price		\$1,000,000
Cap Rate		8.52%
Pro-Forma Cap Rate		8.69%
Price/SF		\$39.60
Total Square Feet		25,250
Rental Rate		\$3.50
Lease Type		Triple Net (NNN)
Lease Term		2 Years
Rental Increases		2.00%
Tenancy		Owner-User
Occupancy		100.00%
FINANCING		
Loan Amount		\$650,000
Loan Type		New
Interest Rate		5.50%
Amortization		25 Years
Year Due		2027

Loan information is subject to change. Contact your Marcus & Millichap Capital Corporation representative.

This information has been secured from sources we believe to be reliable, but we make no representations or warranties, express or implied, as to the accuracy of the information. References to square footage or age are approximate. Buyer must verify the information and bears all risk for any inaccuracies. Marcus & Millichap is a service mark of Marcus & Millichap Real Estate Investment Services, Inc. © 2022 Marcus & Millichap. All rights reserved. (Activity ID: ZAD0060455)

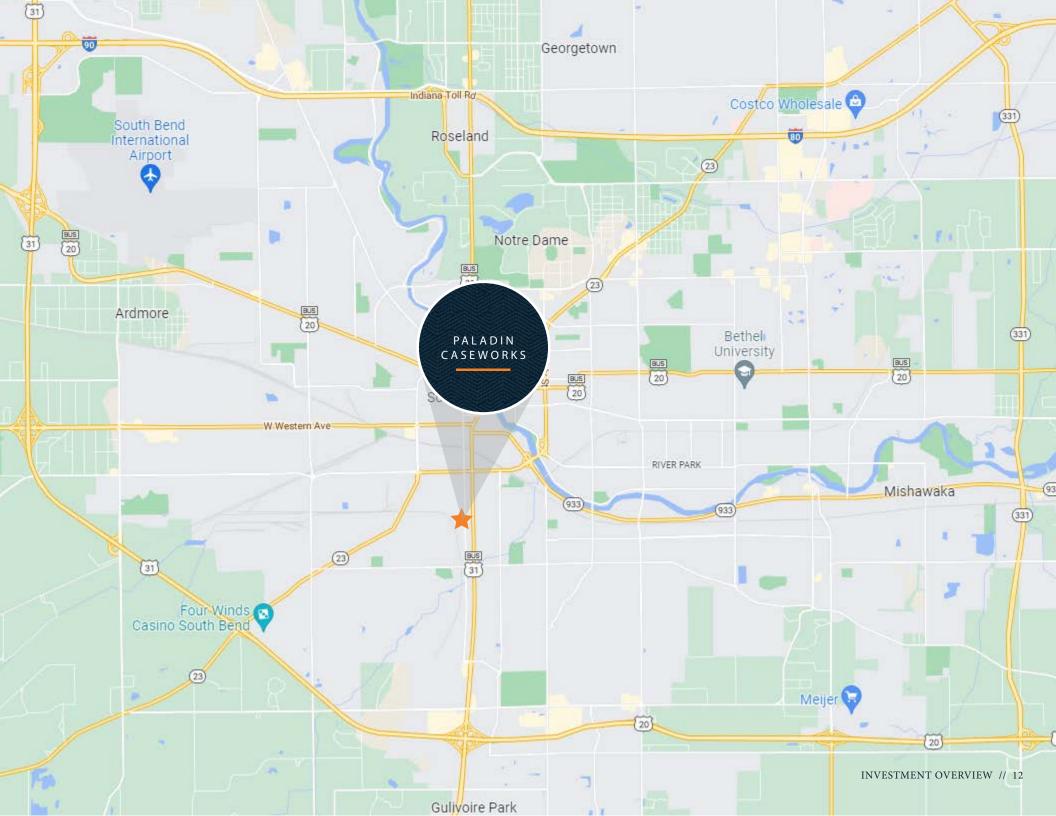
Tenant Name	Suite	Square Feet	% Bldg Share	Lease Comm.	e Dates Exp.	Annual Rent per Sq. Ft.	Total Rent Per Month	Total Rent Per Year	Pro Forma Rent Per Year	Changes on	Rent Increase	Lease Type
Paladin Caseworks	Α	25,250	100.0%	COE	2-Years	\$3.50	\$7,365	\$88,375	\$90,142	1-Year	2.00%	NNN
Total		25,250				\$3.50	\$7,365	\$88,375	\$90,142			
		Occupi	ed Tenants: 1	Unoccup	ied Tenants: 0	Occupied GLA: 100.00%		Unoccupied GLA: 0.00)%			
	Total Current Rents: \$7,365 Occup		Occupied Curren	t Rents: \$7,365	Unoccupied Current R	ents: \$0						



Income	Current	Per S	F Pro Forma	Per SF	
Scheduled Base Rental Income	88,375	3.5	90,142	3.57	
Expense Reimbursement Income					
Net Lease Reimbursement					
Insurance	7,575	0.3	0 7,575	0.30	
Real estate Taxes	9,543	0.3	8 10,020	0.40	
Management Fees	0	0.0	0 0	0.00	
Total Reimbursement Income	\$17,118	84.4% \$0.6	8 \$17,595	84.5% \$0.70	
Effective Gross Revenue	\$105,493	\$4.1	8 \$107,737	\$4.27	

Operating Expenses	Current		Per SF	Pro Forma		Per SF	
Insurance	7,575		0.30	7,575		0.30	
Real Estate Taxes	9,543		0.38	10,020		0.40	
Management Fee	3,165	3.0%	0.13	3,232	3.0%	0.13	
Total Expenses	\$20,283		\$0.80	\$20,827		\$0.82	
Expenses as % of EGR	19.2%			19.3%			
Net Operating Income	\$85,210		\$3.37	\$86,910		\$3.44	













CAPABILITIES-

MMCC—our fully integrated, dedicated financing arm—is committed to providing superior capital market expertise, precisely managed execution, and unparalleled access to capital sources, providing the most competitive rates and terms.

We leverage out prominent capital market relationships with commercial banks, life insurance companies, CMBS, private and public debt/equity funds, Fannie Mae, Freddie Mac, and HUD to provide our clients with the greatest range of financing options.

Our dedicated, knowledgeable experts understand the challenges of financing and work tirelessly to resolve all potential issues for the benefit of our clients.



Closed 2,399 debt and equity financings in 2021



National platform operating within the firm's brokerage offices



\$10.4 billion total national volume in 2021



Access to more capital sources than any other firm in the industry


WHY MMCC?

Optimum financing solutions to enhance value

Enhanced control through MMCC's ability to qualify investor finance contingencies

Enhanced control through quickly identifying potential debt/equity sources, processing, and closing buyer's finance alternatives

Enhanced control through MMCC's ability to monitor investor/due diligence and underwriting to ensure timely, predictable closings



SECTION 2

MARKET OVERVIEW





SOUTH BEND INDIANA

Known as the home to the University of Notre Dame, the South Bend metro is situated in northern Indiana and southern Michigan, roughly 100 miles east of Chicago and 200 miles southwest of Detroit. It consists of St. Joseph and Cass counties. The city of South Bend is the most populous city in the metro, with 102,000 residents. Key drivers of the local economy include food and agriculture, advanced manufacturing, logistics and distribution, as well as technology and life science segments.



HIGHER EDUCATION



MANUFACTURING HEADQUARTERS



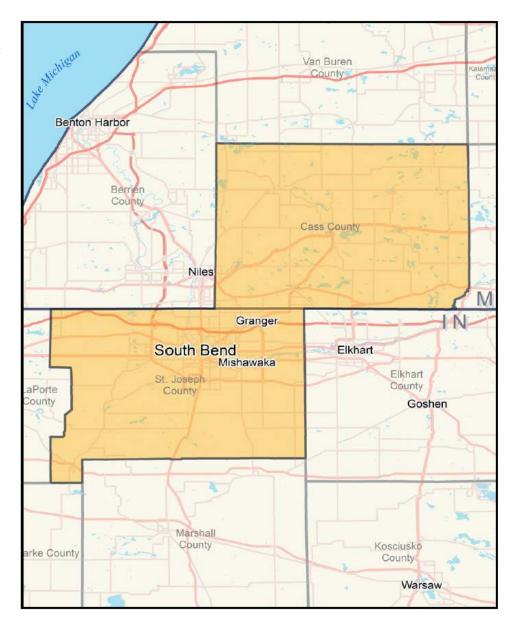
CENTRAL LOCATION



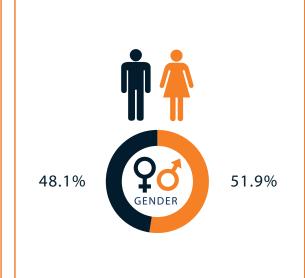
ECONOMY

The University of Notre Dame anchors the region as the largest employer, with almost 6,000 workers. Combined with smaller schools, education employment offers the area a stable economic driver of growth and innovation. Excellent interstate access and South Bend International Airport have allowed the region to leverage its location as a logistics hub for Tire Rack, UPS, FedEx and numerous other freight forwarders. The region's low cost of living and doing business, as well as a business-friendly environment, offers significant upside growth potential to further expand high-tech manufacturing industries and logistics.













DEMOGRAPHICS-

POPULATION	1 Mile	3 Miles	5 Miles
2026 Projection			
Total Population	10,204	84,493	162,217
2021 Estimate			
Total Population	10,372	85,155	162,498
2010 Census			
Total Population	10,406	84,370	160,124
2000 Census			
Total Population	11,345	88,816	168,156
Daytime Population			
2021 Estimate	11,977	101,293	176,036
HOUSEHOLDS	1 Mile	3 Miles	5 Miles
2026 Projection			
Total Households	3,305	31,428	64,054
2021 Estimate			
Total Households	3,347	31,509	63,763
Average (Mean) Household Size	2.7	2.5	2.4
2010 Census			
Total Households	3,344	31,056	62,302
2000 Census			
Total Households	3,837	33,772	64,689

HOUSEHOLDS BY INCOME	1 Mile	3 Miles	5 Miles
2021 Estimate			
\$200,000 or More	0.7%	2.5%	2.3%
\$150,000-\$199,999	0.3%	2.5%	2.6%
\$100,000-\$149,999	4.3%	9.3%	10.0%
\$75,000-\$99,999	12.0%	10.8%	11.5%
\$50,000-\$74,999	18.8%	19.2%	20.2%
\$35,000-\$49,999	17.6%	14.4%	14.3%
\$25,000-\$34,999	11.5%	11.3%	11.4%
\$15,000-\$24,999	13.1%	12.2%	12.3%
Under \$15,000	21.7%	17.6%	15.3%
Average Household Income	\$45,468	\$60,816	\$61,943
Median Household Income	\$37,187	\$42,770	\$45,420
Per Capita Income	\$15,110	\$22,995	\$25,101
POPULATION PROFILE	1 Mile	3 Miles	5 Miles
Population By Age			
2021 Estimate Total Population	10,372	85,155	162,498
Under 20	33.7%	29.9%	27.7%
20 to 34 Years	23.2%	25.3%	24.5%
35 to 39 Years	7.5%	6.5%	6.4%
40 to 49 Years	12.2%	10.7%	10.6%
50 to 64 Years	14.7%	15.3%	16.0%
Age 65+	8.8%	12.3%	14.8%
Median Age	30.6	31.4	33.4
Population 25+ by Education Level			
2021 Estimate Population Age 25+	6,184	51,349	102,473
Elementary (0-8)	5.5%	4.7%	3.9%
Some High School (9-11)	16.3%	11.1%	9.9%
High School Graduate (12)	34.5%	31.3%	32.4%
Some College (13-15)	21.7%	21.1%	21.4%
Associate Degree Only	8.5%	7.0%	7.5%
Bachelor's Degree Only	9.9%	14.2%	14.6%
Graduate Degree	3.6%	10.7%	10.3%
Travel Time to Work			
Average Travel Time to Work in Minutes	23.0	21.0	21.0



This information has been secured from sources we believe to be reliable, but we make no representations or warranties, express or implied, as to the accuracy of the information. References to square footage or age are approximate. Buyer must verify the information and bears all risk for any inaccuracies. Marcus & Millichap is a service mark of Marcus & Millichap Real Estate Investment Services, Inc. © 2022 Marcus & Millichap. All rights reserved. (Activity ID: ZAD0060455)

